The Open Public Health Journal

DOI: 10.2174/0118749445280047240108070649, 2024, 17, e18749445280047

RESEARCH ARTICLE OPEN ACCESS

Social Risk Factors Contributing to Anxiety, Depression and Stress among Indian Healthcare Students during Lockdown



ISSN: 1874-9445

Magna Manjareeka^{1,*} Pratyush Kanungo² Srijan Yadav³ and Ram Chandra Das⁴

¹Department of Physiology, KIMS, KIIT University, Bhubaneswar, Odisha, India

Abstract:

Background: The increase in mental health disorders among the general population, healthcare workers and students during the pandemic was evident. There are scanty reports regarding the mental health status of students in the health care services from India during the pandemic lockdown. This study aims to find the risk factors of anxiety and stress among these students and to evaluate the adapting mechanisms to alleviate the same.

Methods: A web-based cross-sectional survey was performed in students undergoing undergraduate courses in various healthcare services after institutional ethical clearance. The study tool was a pre-validated self-administered questionnaire in the google form. The link was shared in various WhatsApp groups to be shared among students with a brief description of the study after proper content validation.

Results: Of the 527 respondents, 291 (56%) were females, 385 (74%) were in MBBS Courses, and 178 (34%) were from government colleges. Prevalence of anxiety, depression and stress were 372 (70.6%), 360 (68.3%) and 262 (49.7%), respectively. The mean scores of anxiety, depression and stress were 14.33 ± 10.4 , 17.24 ± 12.21 and 16.60 ± 10.4 , respectively. The presence of anxiety, depression and stress was not associated with age, course and year of study, type of Institutions in which they study, socioeconomic status and performance in the recent written examination. There was no association of gender with anxiety and depression, but females had more stress than males (p = .025). Extremely severe levels of anxiety, depression and stress were seen in 158 (30%), 124 (23.5%) and 43 (8%), respectively. A total of 296 (57%) of the students started a new hobby during the lockdown. Students who felt relaxed after talking to their teachers or mentors, students who shared talks with family members and friends, students whose parental fights were less, and students who opened up with parents were less likely to have anxiety and stress.

Conclusion: The prevalence of anxiety, depression and stress in healthcare students from our country was very high. Most of the students needed motivation during the pandemic lockdown. Proper psychological support to students of health care services is a necessity in such a crisis situation.

Keywords: Stress, Anxiety, Depression, COVID-19, Medical, Students.

© 2024 The Author(s). Published by Bentham Open.

This is an open access article distributed under the terms of the Creative Commons Attribution 4.0 International Public License (CC-BY 4.0), a copy of which is available at: https://creativecommons.org/licenses/by/4.0/legalcode. This license permits unrestricted use, distribution, and reproduction in any medium, provided the original author and source are credited.

*Address correspondence to this author at the Department of Physiology, KIMS, KIIT University, Bhubaneswar, Odisha, India; Tel: 8895618871;

E-mail: dr.magna@gmail.com

Cite as: Manjareeka M, Kanungo P, Yadav S, Das R. Social Risk Factors Contributing to Anxiety, Depression and Stress among Indian Healthcare Students during Lockdown. Open Public Health J, 2024; 17: e18749445280047. http://dx.doi.org/10.2174/0118749445280047240108070649



Received: September 30, 2023 Revised: December 17, 2023 Accepted: December 31, 2023 Published: January 12, 2024



Send Orders for Reprints to reprints@benthamscience.net

²Eighth semester MBBS Student, KIMS, KIIT University, Bhubaneswar, Odisha, India

³KIIT University, Bhubaneswar, Odisha, India

 $^{^4}$ Department of Psychiatry, KIMS, KIIT University, Bhubaneswar, Odisha, India

1. INTRODUCTION

The Coronavirus disease 2019 (COVID-19) pandemic has been stressful for people. A meta-analysis reported stress, anxiety and depression to be high in the general population across the world during this period [1]. Among different professions, students and healthcare professionals were found to experience stress, anxiety, and depression more than others [2]. Varied global herd immunity rates pose ongoing risks. Demographics, socioeconomic factors, and health behaviors impact disease transmission. Understanding these factors is vital for effective responses [3]. Worldwide, many studies suggested that there was an increase in mental health issues among healthcare workers located in a variety of fields and positions during the covid-19 pandemic [4-6]. Furthermore, studies have reported regarding the mental health problems among students during this pandemic [7-9]. A study from India reported more than 80% of participants felt the need for professional help from mental health experts to deal with emotional issues and other psychological issues during the pandemic [10]. The COVID-19 pandemic has also heightened the risk of suicidality among adolescents due to stress, while lockdowns and school closures have exacerbated mental health challenges [11]. The authors believe the mental health state of students of different healthcare services during the lockdown period of the pandemic may be high, for which there are very scarce reports, especially from India [12, 13]. The social risk factors for psychological states may vary from region to region in different parts of the world. A study involving Siberian Indigenous peoples reported declining mental health due to the loss of their cultural values [14]. Thus, it is essential to find out the psychosocial factors affecting the mental health of students who will be in the workforce of the healthcare system in the future in such pandemic-like situations. This study was planned to find the prevalence and the levels of anxiety, depression and stress among the students of health care services during the second lockdown period of the pandemic. The secondary objective was to determine the associated risk factors of anxiety and stress and evaluate the adapting mechanisms to alleviate the same.

2. MATERIALS AND METHODS

This web-based cross-sectional survey was planned during the lockdown period of the COVID-19 pandemic in a medical school of a reputed university in Eastern India after institutional ethical approval (KIIT/ KIMS/ IEC/ 368/ 2020 dated 24.08.2020). The data collection was for a six-week period from 1st September to 15th October, 2020. The study participants were all students undergoing undergraduate courses in health care services (MBBS, BDS, Nursing, BPT/ BPO) anywhere in India. Students aged between 16 to 30 years who gave consent for participation were included in the survey. Non-consenting students and students undergoing post graduate courses were excluded from the study. Students under treatment for any psychiatric illness were also excluded from the

study. The study tool was a pre validated self-administered questionnaire in the Google form with six sections. The first section contained a proper explanation of the study objectives and the consent for participation. The second and third sections had the socio-demographic details and twenty-five self-framed questions relating to the cause of anxiety, depression and stress, respectively, during the lockdown period. The choices in all the twenty-five questions in the third section were dichotomous, having responses of either 'yes' or 'no' (Fig. 1). The fourth and $fifth \quad sections \quad contained \quad the \quad questions \quad of \quad DASS21$ (Depression, Anxiety and Stress Scale) and three questions related to Kuppuswamy socio-economic status, respectively [15, 16]. The last section contained selfframed questions regarding the changes after the lockdown and the adaptive strategies adopted by students to alleviate their anxiety, depression and stress. Questions like the development of new hobbies, change in food habits, development of substance abuse, seeking mental health advice, increased reading habits, and increased use of social media were the few questions asked in the last section. Few of the questions had dichotomous responses, and others were open-ended questions regarding the type of new hobbies they developed. There were 21 items in the DASS 21 questionnaire with 7 questions, each designed to measure the state of anxiety, stress and depression, respectively. Each question can be reported as 0, 1, 2, 3; Where '0' = did not apply to me at all, '1' = applied to me to some degree or some of the time, 2' = applied to me to a considerable degree or a good part of time, '3' = applied to me to very much or most of the time. Scores for anxiety, stress and depression were calculated by summing the scores for relevant items. Scores on DASS 21 need to be multiplied by two to calculate the final scores. Individuals having scores of more than 7, more than 9 and more than 14 were considered to have anxiety, depression and stress, respectively. The Kuppuswamy Socioeconomic Scale included 3 parameters: educational status of the head of families, occupational status and overall aggregate income of the family. Each parameter was further classified into subgroups, and scores were allotted to each subgroup. The total score of the Kuppuswamy Socioeconomic Scale ranged from 3-29, and it classified families into 5 groups: upper class (26-29), upper middle class (16-25), lower middle class (11-15), upper lower (5-10) and lower (< 5) socio-economic class. The content validation of the questionnaire was done by experts and students (sixteen) using a review form after the details of the study were individually explained to them. The questions were modified as per the feedback received from them. The link to the Google form was shared in various WhatsApp groups to be shared among students with a brief description of the study. The link was opened for one and a half months to receive responses.

2.1. Statistical Analysis

All the data were cleaned and analyzed using SPSS version 21. A descriptive analysis of sociodemographic characteristics and associated risk factors in terms of the presence or absence of anxiety, depression and stress was

performed. Data were expressed as percentages and 95% confidence intervals. Students with anxiety, depression and stress were classified into mild, moderate, severe and extremely severe groups according to DASS21 cut-off scores. Chi-square was applied to compare the categorical

variables between the students with and without anxiety, depression or stress, respectively. Odds Ratio and 95% Confidence Intervals were calculated to find the risk factors of anxiety and stress. The level of statistical significance was set at p < 0.05 for all the analyses.

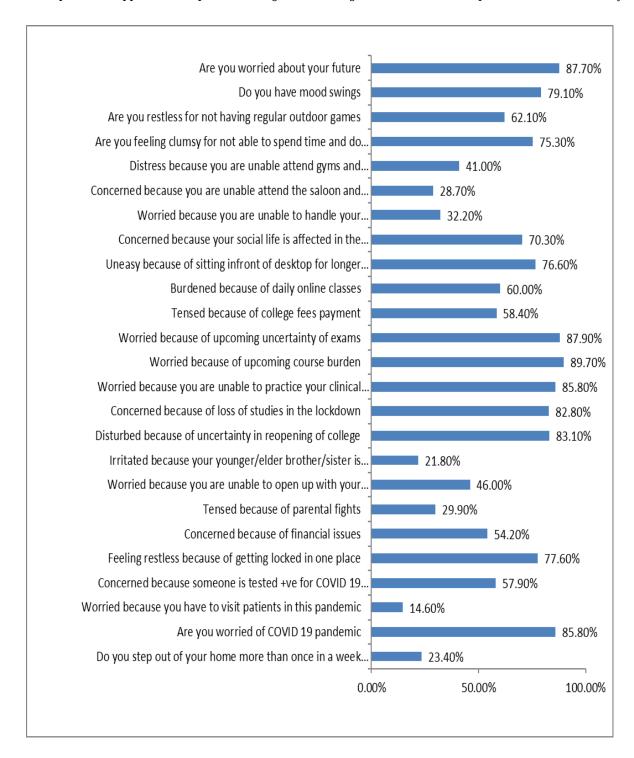


Fig. (1). Survey questions and their responses.

3. RESULTS

A total of 527 students, mostly 20-22 years of age, replied to the online survey. Among the respondents, the proportion of female students was slightly higher, at 291 (56%) in comparison to males. Three fourth of these, *i.e.*, 385 (74%), were medical students studying MBBS, and nearly half, *i.e.*, 237 (45%), were in the first year of their education. Among these students, 178 (34%) were studying in government colleges. Due to the COVID-19 pandemic, most of the students, *i.e.*, 501 (96%), were residing with their family/relatives (Table 1).

Fig. (1) describes the responses given by the participants to the survey questions as 'Yes.' Most of the students were worried regarding their future (88%), upcoming course burden (89.7%), upcoming uncertainty of exams (87.9%), inability to practice their clinical skills/practical (85.8%), loss of studies in the lockdown (82.8%), uncertainty in the reopening of college (83.1%), college fees payment (58.4%) and other financial issues

(54.2%). Further, most of the students were burdened because of daily online classes (60.0%) and sitting in front of desktops for longer periods (76.6%). A large proportion of students had mood swings (79.1%), felt restless because of getting locked in one place (77.6%), inability to have regular outdoor games (62.1%), inability to spend time with friends (75.3%), inability to attend gyms and healthcare centers (41.0%) and few were concerned because someone tested positive for COVID 19 in their family, friends, relatives or in locality (57.9%). Most of the students (70.3%) considered that their social life was affected during lockdown. A few of the students also reported that they were worried because they had to visit patients during this pandemic (14.6%). While residing at home, respondents encountered certain issues with family, like the inability to open up with their parents (46.0%), difficulty in handling relationships (32.2%), tension because of parental fights (29.9%) and disturbances from the siblings (21.8%).

Table 1. Demographic details of the students who participated in the study.

Basic Details	Frequency n (%)	Stress n = 262 (49.7%)	Anxiety n = 372 (70.6%)	Depression n = 360 (68.3%)
Type of Institution	-	-	-	-
Government College	178 (34.1%)	92(35.1%)	129 (34.7%)	121 (33.6%)
Private College	344 (65.9%)	170(64.9%)	243 (65.3%)	239 (66.4%)
Course	-	-	-	-
MBBS	385 (73.8%)	199(76.0%)	279(75.0%)	270 (75.0%)
BDS	93 (17.8%)	42(16.0%)	59(15.9%)	63 (17.5%)
Nursing	31 (5.9%)	15(5.7%)	24(6.5%)	17 (4.7%)
Others	13 (2.5%)	6(2.3%)	10(2.7%)	10 (2.8%)
Year of Study	-	-	-	-
1st year	237 (45.4%)	126(48.1%)	177(47.6%)	170 (47.2%)
2nd year	106 (20.3%)	44(16.8%)	72(19.4%)	63 (17.5%)
3rd year	91 (17.4%)	49(18.7%)	63(16.9%)	65 (18.1%)
4th Year	88 (16.9%)	43(16.4%)	60(16.2%)	62 (17.2%)
Age Group	-	-	-	-
17 - 19 Years	87 (16.7%)	44(16.8%)	63(16.9%)	59 (16.4%)
20 - 22 Years	351 (67.2%)	183(69.8%)	246(66.1%)	247 (68.6%)
23 - 25 Years	80 (15.3%)	34(13.0%)	61(16.4%)	52 (14.4%)
26 - 28 Years	3 (0.6%)	1(0.4%)	2(0.5%)	2 (0.6%)
>28 Years	1 (0.2%)	0(0.0%)	0(0.0%)	0 (0.0%)
Gender	-	-	-	-
Male	226 (43.7%)	101(38.8%)	158(42.8%)	153 (42.9%)
Female	291 (56.3%)	159(61.2%)	211(57.2%)	204 (57.1%)
Living Arrangements	-	-	-	-
With Family/Relatives	501 (96.0%)	252(96.2%)	357(96.0%)	350 (97.2%)
Hostel/Flat	21 (4.0%)	10(3.8%)	15(4.0%)	10 (2.8%)
Kuppuswamy Scale (Mean \pm SD)	20.89 ± 5.94	20.82 ± 6.01	20.86 ± 6.05	21.16 ± 5.91
Socio-Economic Class	-	-	-	-
Upper	153 (32.3%)	73(30.7%)	107(31.8%)	110 (33.3%)
Upper Middle	232 (49.0%)	122(51.3%)	167(49.7%)	166 (50.3%)
Lower Middle	60 (12.7%)	28(11.8%)	41(12.2%)	35 (10.6%)
Upper Lower	26 (5.5%)	13(5.5%)	19(5.7%)	17 (5.2%)
Lower	2 (0.4%)	0(0.0%)	2(0.6%)	2 (0.6%)

Table 2. Changes during Lockdown in participant's behav	iours.
---	--------

Change After Lockdown	Frequency (%)
New Hobbies (Yes)	296 (56.7%)
Change in Food Habits (Yes)	385 (73.8%)
Type of Food Intake	-
Comfort Foods	247 (47.3%)
Healthy Food	275 (52.7%)
Substance Use (Yes)	224 (42.9%)
Increase in Reading Habits (Yes)	186 (35.6%)
Increase in Social Media Use (Yes)	342 (65.5%)
Informal Conversation with Teachers/Mentors (Yes)	100 (19.2%)
Feeling Relaxed after Talk with Teacher/Mentor (Yes)	221 (42.3%)
Sought Mental Health Advice (Yes)	62 (12.2%)
Need Motivation (Yes)	345 (67.9%)

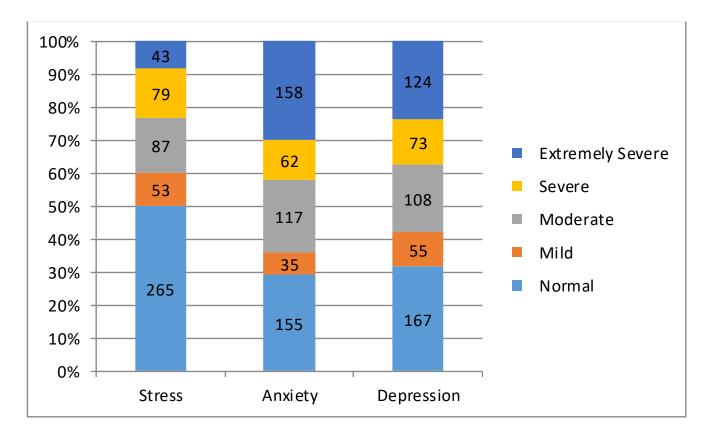


Fig. (2). Distribution of respondents in anxiety, stress and depression severity.

Table 2 outlines the changed habits of students due to pandemic induced forced lockdown. A total of 296 (57%) of the students acquired a new hobby during the lockdown. A large proportion of the students noticed a change in their food habits. After this change, 275 (53%) of the students preferred to have healthy food. Also, 186 (36%) and 342 (65%) of the students had an increase in their reading habits and social media use, respectively. However, 224 (43%) students had a habit of substance

abuse.

The proportion of students with anxiety, depression and stress was 372 (70.6%), 360 (68.3%) and 262 (49.7%), respectively. The mean scores of anxiety, depression and stress were 14.33 \pm 10.4, 17.24 \pm 12.21 and 16.60 \pm 10.4, respectively. The mean scores of anxiety, depression and stress were not associated with age, course and year of study, type of Institutions in which they studied, socioeconomic status and performance in the recent

written examination. There was no association of gender with anxiety and depression, but girls had significantly more stress than boys (15.76 \pm 10.08 ν s 17.63 \pm 10.54; p = .04).

Fig. (2) gives the number of students having mild, moderate, severe, extremely severe levels of anxiety, depression and stress, respectively. Half of the total students experienced some degree of stress, including 53 (10%), 87 (16%), 79 (15%) and 43 (8%) as mild, moderate, severe and extremely severe, respectively. Among the students having anxiety, 158 (30%) had extremely severe anxiety. A total of 35 (6.6%) students had mild anxiety, 117 (22.2%) had moderate, and 62 (11.8%) had severe levels of anxiety. Of those students who had depression, 55 (10.4%), 108 (20.5%), 73 (13.9%) and 124 (23.5%) had a mild, moderate, severe and extremely severe levels of depression, respectively.

Table 3 compares the social parameters with the presence or absence of anxiety, stress and depression, respectively. Most of these parameters were significantly different in students who had anxiety, stress and depression when compared to the students without anxiety, stress and depression, respectively. The prevalence of anxiety and depression was not affected by gender, but the prevalence of stress was significantly higher in girls than the boys (p = .025). The presence of anxiety, depression and stress was not associated with age, course and year of study, type of Institutions in which they studied, socioeconomic status and performance in the recent written examination.

Students adopted certain activities during the lockdown to deal with their mental disturbances, such as,

listening to music (381 (72%)), watching movies and online content (316 (60%)), chatting with friends (282 (53.5%)), spending time on social media (233 (44%)), doing yoga/exercise (190 (36%)) or sharing their experiences with family members (169 (32%)). Some (35%) liked to sit alone and solve their problem. Others liked to cope by cooking new recipes, reading a book or novel, going on a ride and playing indoor/outdoor games or with pets (Fig. 3). Most of the students felt relaxed after talking to a teacher or mentor.

The students with anxiety sought motivation four times more compared to those without anxiety (OR 3.98; 95% CI [2.64 - 5.98]). Students with stress sought motivation three and a half times more compared to students without stress (OR 3.53; 95% CI [2.37-5.26]). Students with depression sought motivation three times more compared to students without depression (OR 3.35; 95% CI [2.25-5]).

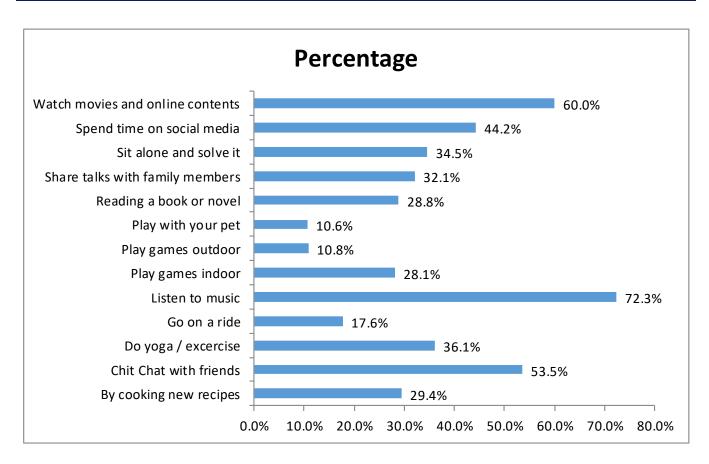
Students who felt relaxed after talking to their teachers or mentors, students who shared talks with family members and friends, students whose parental fights were less, and students who were able to open up with parents were less likely to have anxiety and stress.

Furthermore, 32.1% of students coped by talking to their family members, and around 43% of students were engaged in substance abuse as a mechanism of coping. Table 4 describes the effect of one of the positive coping measures with that of negative coping measures on the prevalence of anxiety, depression and stress. The prevalence of anxiety, depression and stress was significantly lower in students who used positive coping mechanisms like talking to their parents than in those who coped using substances.

Table 3. Comparison of parameters in the absence and presence of anxiety, stress and depression.

Basic Details	Stress		Anxiety			Depression			
Dasic Details	Absent	Present	р	Absent	Present	р	Absent	Present	р
Do you step out of your home more than once a week during the pandemic	71 (27.3%)	51 (19.5%)	0.034	38 (25.3%)	84 (22.6%)	0.501	41 (25.3%)	81 (22.5%)	0.483
Are you worried about the COVID-19 pandemic	216 (83.1%)	232 (88.5%)	0.073	123 (82.0%)	325 (87.4%)	0.112	133 (82.1%)	315 (87.5%)	0.102
Worried because you have to visit patients	26 (10.0%)	50 (19.1%)	0.003	8 (5.3%)	68 (18.3%)	< 0.001	17 (10.5%)	59 (16.4%)	0.077
Concerned because someone tested positive for COVID-19 in your family, friends	138 (53.1%)	164 (62.6%)	0.028	69 (46.0%)	233 (62.6%)	<0.001	81 (50.0%)	221 (61.4%)	0.015
Feeling restless because of getting locked in one place	181 (69.6%)	224 (85.5%)	< 0.001	97 (64.7%)	308 (82.8%)	< 0.001	103 (63.6%)	302 (83.9%)	< 0.001
Concerned because of financial issues	116 (44.6%)	167 (63.7%)	< 0.001	56 (37.3%)	227 (61.0%)	< 0.001	68 (42.0%)	215 (59.7%)	< 0.001
Tensed because of parental fights	49 (18.8%)	107 (40.8%)	< 0.001	27 (18.0%)	129 (34.7%)	< 0.001	28 (17.3%)	128 (35.6%)	< 0.001
Worried because you are unable to open up with your parents	79 (30.4%)	161 (61.5%)	<0.001	33 (22.0%)	207 (55.6%)	<0.001	43 (26.5%)	197 (54.7%)	<0.001
Irritated because your younger/elder sibling is disturbing	43 (16.5%)	71 (27.1%)	0.004	22 (14.7%)	92 (24.7%)	0.012	27 (16.7%)	87 (24.2%)	0.055
Disturbed because of uncertainty in reopening of college	196 (75.4%)	238 (90.8%)	<0.001	108 (72.0%)	326 (87.6%)	<0.001	115 (71.0%)	319 (88.6%)	<0.001
Concerned because of loss of studies	201 (77.3%)	231 (88.2%)	0.001	111 (74.0%)	321 (86.3%)	< 0.001	125 (77.2%)	307 (85.3%)	0.023
Worried because you are unable to attend your clinical skills	215 (82.7%)	233 (88.9%)	0.041	120 (80.0%)	328 (88.2%)	0.015	132 (81.5%)	316 (87.8%)	0.056
Worried because of upcoming course burden	217 (83.5%)	251 (95.8%)	< 0.001	121 (80.7%)	347 (93.3%)	< 0.001	133 (82.1%)	335 (93.1%)	< 0.001
Worried because of the uncertainty of exams	210 (80.8%)	249 (95.0%)	< 0.001	123 (82.0%)	336 (90.3%)	0.008	127 (78.4%)	332 (92.2%)	< 0.001
Tensed because of college fee payment	135 (51.9%)	170 (64.9%)	0.003	71 (47.3%)	234 (62.9%)	0.001	83 (51.2%)	222 (61.7%)	0.025
Burdened because of daily online classes	127 (48.8%)	186 (71.0%)	< 0.001	70 (46.7%)	243 (65.3%)	< 0.001	84 (51.9%)	229 (63.6%)	0.011

(Table 3) contd									
Basic Details		Stress		Anxiety		Depression			
Dasic Details	Absent	Present	р	Absent	Present	р	Absent	Present	р
Uneasy as to sit longer time in front of the desktop	176 (67.7%)	224 (85.5%)	< 0.001	97 (64.7%)	303 (81.5%)	< 0.001	110 (67.9%)	290 (80.6%)	0.002
Concerned as your social life is affected in the lockdown	160 (61.5%)	207 (79.0%)	<0.001	83 (55.3%)	284 (76.3%)	<0.001	97 (59.9%)	270 (75.0%)	<0.001
Worried because you are unable to handle your relationship	55 (21.2%)	113 (43.1%)	<0.001	31 (20.7%)	137 (36.8%)	<0.001	30 (18.5%)	138 (38.3%)	<0.001
Concerned because you are unable attend saloon and parlours	60 (23.1%)	90 (34.4%)	0.004	38 (25.3%)	112 (30.1%)	0.275	41 (25.3%)	109 (30.3%)	0.246
Distress as you are unable attend gyms & healthcare centers	94 (36.2%)	120 (45.8%)	0.025	54 (36.0%)	160 (43.0%)	0.141	61 (37.7%)	153 (42.5%)	0.298
Are you feeling clumsy for not able to spend time with your close friends	176 (67.7%)	217 (82.8%)	<0.001	103 (68.7%)	290 (78.0%)	0.026	105 (64.8%)	288 (80.0%)	<0.001
Are you restless for not having regular outdoor games	143 (55.0%)	181 (69.1%)	< 0.001	78 (52.0%)	246 (66.1%)	0.003	86 (53.1%)	238 (66.1%)	0.005
Do you have mood swings	174 (66.9%)	239 (91.2%)	< 0.001	93 (62.0%)	320 (86.0%)	< 0.001	101 (62.3%)	312 (86.7%)	< 0.001
Are you worried about your future	208 (80.0%)	250 (95.4%)	< 0.001	114 (76.0%)	344 (92.5%)	< 0.001	127 (78.4%)	331 (91.9%)	< 0.001



 $\textbf{Fig. (3).} \ \, \textbf{Adapting strategies used by the students during lockdown}.$

Table 4. Comparison of prevalence of anxiety, depression, and stress among different coping mechanisms.

-	Present/Absent	Students Coping by Talking to Family Member	Students Coping by Substance Use	\mathbf{X}^2	p
Anxiety	Present	103	170	10 145	0.001*
-	Absent	66	54	10.143	0.001
Depression	Present	106	163	4.5	0.033*
-	Absent	63	61	4.5	0.033**

(Table 4) contd.					
-	Present/Absent	Students Coping by Talking to Family Member	Students Coping by Substance Use	\mathbf{X}^2	p
Stress	Present	73	126	6.57	0.010*
-	Absent	96	98	0.57	0.010

Note: *Statistical significance.

Table 5. Comparison of Total scoring of anxiety, depression and stress among different coping mechanisms.

-	Studentswho had Conversations with a Family Member n=169 Mean±SD	Students with Substance Use n=224 Mean±SD	t	р
Anxiety	12.37±10.05	15.76±10.61	3.21	.0014*
Depression	14.78±11.45	18.43±12.40	2.99	.003*
Stress	15.10±10.01	17.69±10.37	2.49	.013*

Note: *Statistical Significance.

Table 5 shows the comparison of the total scores of anxiety, depression and stress among students coping with talking to family members and using substances. The total scores of anxiety, depression and stress were lesser in students who coped talking to their family members than compared to those who used substances for coping. These differences were statistically significant.

4. DISCUSSION

The prevalence of anxiety, stress and depression in this study is much higher (70.6%, 68.3% and 49.7%) than in a similar study conducted during the COVID 19 Lockdown by Mishra et al., where the prevalence of anxiety, stress and depression among healthcare students was reported to be 27.7%, 26.2% and 9.7% respectively [14]. Such differences may be due to the reason that the sample population considered in the latter study is from one private institute. In contrast, our study sample includes healthcare students from both private and government institutes throughout India. Whereas another Indian study published before the COVID pandemic reported a higher percentage of anxiety (66.9%), stress (53%) and depression (51.3%) among medical graduates [17]. Still higher prevalence of these conditions seen in our study is due to various social factors due to the lockdown.

The presence of anxiety and stress was not associated with age, course of the study, academic year, type of institution (private vs government) in which they studied, socioeconomic status and performance in the recent written examination, which was similar to another study [18, 19]. In this study, there was no association of gender with anxiety, which was in contrast to the finding of a study among college students in India where females reported more anxiety [20, 21]. The female students in this study reported more stress than males [22], which was contradictory to one of our own studies conducted previously during the normal curriculum of the MBBS course [23]. A higher prevalence of stress among girls during the lockdown might have been because of the increased household chores responsibilities during the lockdown, which is usually more for the girls than the boys in our country.

In this study, around 42%, 38% and 23% of students were having severe to extremely severe anxiety, stress and depression, respectively. While a study from Egypt showed similar prevalence in the extremely severe sub-group, an Indonesian study reported a much lower prevalence of anxiety and stress in this sub-group [24, 25]. Fear of COVID-19, issues in the families, financial crisis, continuous online mode of learning, uncertainties of examination pattern, confinement to one place, no social interactions, *etc.*, were the common contributors to high levels of psychological distress among these students in this study [26].

Students who were able to share with their family members were in contact with their close friends, or were in touch with their mentors or faculty members did not report psychological impact. Previous studies have narrated mentoring and opening up with good friends has a positive impact on mental health [27, 28].

Many of the students developed a new hobby during the lockdown and had a change in food habits, which was similar to a previous study [21]. There was a rise in social media use and a rise in reading habits among students. Many students developed substance use for the first time. A recent study from the US reported a significant increase in alcohol consumption as a coping mechanism due to stress, loneliness, and depression during the pandemic [29].

Similar findings were seen in another study conducted among the general population of India [30]. Listening to music, watching movies and online content, and conversations with friends were the common measures to keep themselves busy. A study from Jordan reported cooking and baking were the most popular methods to improve mental state during the pandemic [31]. Around seventy percent of students agreed that they needed motivation during that period. This study reports twelve percent of the total participants sought psychiatric support for the first time. An Indian study reported similar findings, stating there was a 20% increase in mental health issues seen since COVID-19 [32].

Table 6. The Risk Factors for anxiety and stress among the students.

Parameters	Anxiety OR(95%CI)	Stress OR(95%CI)
Gender	-	-
Male	0.88(0.6-1.29)*	0.67(0.47-0.95)*
Female	1.14(0.77-1.67)*	1.49(1.05-2.11)
Worried because you have to visit patients during this pandemic	3.97 (1.86-8.48)	2.21(1.28-3.53)
Feeling restless because of getting locked in one place	2.63(1.71-4.04)	2.57(1.67-3.97)
Concerned because of financial issues	2.63(1.78-3.89)	2.18(1.54-3.1)
Tensed because of parental fights	2.42(1.51-3.86)	2.97(2-4.42)
Worried because you are unable to open up with your parents	4.45(2.87-6.89)	3.65(2.54-5.25)
Disturbed because of uncertainty in reopening of college	2.76(1.72-4.42)	3.24(1.95-5.37)
Concerned because of the loss of studies in the lockdown	2.21(1.38-3.54)	2.19(1.36-3.51)
Worried because of upcoming course burden	3.33(1.87-5.9)	4.52(2.28-8.99)
Worried because of upcoming uncertainty of exams	2.05(1.19-3.52)	4.56(2.14-8.62)
Burdened because of daily online classes	2.15(1.46-3.16)	2.56(1.79-3.68)
Uneasy because of sitting in front of a desktop for longer periods	2.4(1.57-3.67)	2.81(1.83-4.33)
Concerned because your social life is affected by the lockdown	2.61(1.74-3.89)	2.35(1.6-3.47)
Worried because you are unable to handle your relationship	2.24(1.43-3.5)	2.83(1.92-4.15)
Do you have mood swings	3.77(2.43-5.86)	5.14(3.12-8.47)
Worried about your future	3.88(2.27-6.64)	5.21(2.71-10.02)
Those who remained alone & introvert	2.04 (1.33-3.11)	1.87 (1.3-2.7)
Change in Food Habits (Yes)	1.96(1.3-2.96)	1.81(1.21-2.69)
Substance Use (Yes)	1.5(1.01-2.21)	1.53(1.08-2.17)

Note: * Non-significant.

Table 7. Protective factors for the absence of anxiety and stress among students in this sample.

Parameter	Anxiety Absent OR (95% CI)	Stress Absent OR (95% CI)
Students who opened up to parents	4.45 (2.87-6.89)	3.65 (2.54-5.25)
Students who felt relaxed after talking with Teacher/Mentor:	2.87 (1.94 - 4.24)	2.14 (1.5-3.05)
Families with less Parental Fights	2.42 (1.51-3.86)	2.97 (2-4.42)
Students who shared talks with family members	1.94 (1.31-2.86)	1.47 (1.02-2.13)
Students who cooked New Recipe	1.56 (1.05-2.33)	1.45 (0.99-2.11)*
Students who Chit Chatted with friends	1.3 (0.89 - 1.89)*	1.8 (1.28-2.55)

Note: * Non-significant.

Factors like age, gender, year of study, course of study, socioeconomic status, and place of living were not the predictors of anxiety and stress in this sample, as reported in many other studies [13, 26, 31, 33]. The risk factors which had an association with the presence of anxiety and stress in this study were apprehension about attending COVID-19 patients, uncertainties of the course burden and examination, financial aspects, family issues, long-term confinement, poor handling of relationships, and lack of regular outdoor games. Different studies have reported similar results as of our study [22, 31, 34, 35].

In this study, students who used substance abuse as a coping mechanism had higher prevalence and higher scores for anxiety, depression and stress compared to the students who had conversations with their family members. Substance abuse is a very common unhealthy coping mechanism that may lead to addiction and exacerbate mental health issues [36, 37]. Support-seeking behavior is a healthier coping mechanism that has a beneficial effect on mental health during stressful

situations [38].

5. LIMITATIONS

There are a few limitations in this study. Firstly, the sleep quality of the students has not been considered. Secondly, it is a cross-sectional survey, so the level of psychological impact in different time frames of the lockdown has not been considered. Thirdly, the sample size is less compared to an expected nation-wide survey. However, in this study, the study participants were from different parts of the country, undergoing different healthcare related courses from both government and private colleges (Tables $\bf 6$ and $\bf 7$).

CONCLUSION

The prevalence of anxiety, stress and depression in healthcare students from our country was very high. Most of the students needed motivation during the pandemic lockdown. Familial disharmony, financial issues, long duration of online classes, long-term confinement, and fear

of infection acquisition by family members were few risk factors for the detrimental mental health status. Most of the students needed motivation during that period. Opening up with mentors/ faculty members, friends and parents was the protective factor for a good psychological state. Proper psychological support from family, friends and teachers is a necessity for students of health care services in such crisis situations in the future. This study is one of its kind, which describes the psychosocial risk factors influencing the common mental health problems among Indian students of health care services during a global health crisis.

LIST OF ABBREVIATIONS

COVID-19 = Coronavirus Disease 2019

DASS21 = Depression, Anxiety and Stress Scale

ETHICS APPROVAL AND CONSENT TO PARTICIPATE

Institutional Ethics Committee of KIMS, KIIT University, Bhubaneswar, Odisha, India. Approval Number (KIIT/ KIMS/ IEC/ 368/ 2020 dated 24.08.2020).

HUMAN AND ANIMAL RIGHTS

No animals were used that are the basis of this study. The Helsinki Declaration has been followed while conducting research on human subjects in this study.

CONSENT FOR PUBLICATION

Written informed consent has been taken from all the participants for this study.

STANDARDS OF REPORTING

STROBE guidelines were followed.

AVAILABILITY OF DATA AND MATERIALS

The data that support the findings of this study are available in the article. The raw data is available with the corresponding author, [M.M], which can be retrieved on special request.

FUNDING

None.

CONFLICT OF INTEREST

The authors declare no conflict of interest financial or otherwise.

ACKNOWLEDGEMENTS

Declared none.

REFERENCES

- [1] Salari N, Hosseinian-Far A, Jalali R, et al. Prevalence of stress, anxiety, depression among the general population during the COVID-19 pandemic: A systematic review and meta-analysis. Global Health 2020; 16(1): 57.
 - http://dx.doi.org/10.1186/s12992-020-00589-w PMID: 32631403
- [2] Rehman U, Shahnawaz MG, Khan NH, et al. Depression, anxiety and stress among indians in times of Covid-19 lockdown. Community Ment Health J 2020; 1-7.

- http://dx.doi.org/10.1007/s10597-020-00664-x PMID: 32577997
- [3] Peshkovskaya A, Galkin S. Health behavior in Russia during the COVID-19 pandemic. Front Public Health 2023; 11: 1276291. http://dx.doi.org/10.3389/fpubh.2023.1276291 PMID: 37849726
- [4] Muller AE, Hafstad EV, Himmels JPW, et al. The mental health impact of the covid-19 pandemic on healthcare workers, and interventions to help them: A rapid systematic review. Psychiatry Res 2020; 293: 113441. PMID: 32898840
- [5] Chew NWS, Lee GKH, Tan BYQ, et al. A multinational, multicentre study on the psychological outcomes and associated physical symptoms amongst healthcare workers during COVID-19 outbreak. Brain Behav Immun 2020; 88: 559-65. http://dx.doi.org/10.1016/j.bbi.2020.04.049 PMID: 32330593
- [6] Gupta S, Sahoo S. Pandemic and mental health of the front-line healthcare workers: A review and implications in the Indian context amidst COVID-19. Gen Psychiatr 2020; 33(5): e100284. http://dx.doi.org/10.1136/gpsych-2020-100284 PMID: 34192235
- Husky MM, Kovess-Masfety V, Swendsen JD. Stress and anxiety among university students in France during Covid-19 mandatory confinement. Compr Psychiatry 2020; 102: 152191.
 http://dx.doi.org/10.1016/j.comppsych.2020.152191 PMID: 32688023
- [8] Essadek A, Rabeyron T. Mental health of French students during the COVID-19 pandemic. J Affect Disord 2020; 277: 392-3. http://dx.doi.org/10.1016/j.jad.2020.08.042 PMID: 32861840
- [9] Islam MA, Barna SD, Raihan H, Khan MNA, Hossain MT. Depression and anxiety among university students during the COVID-19 pandemic in Bangladesh: A web-based cross-sectional survey. PLoS One 2020; 15(8): e0238162. http://dx.doi.org/10.1371/journal.pone.0238162 PMID: 32845928
- [10] Roy D, Tripathy S, Kar SK, Sharma N, Verma SK, Kaushal V. Study of knowledge, attitude, anxiety & perceived mental healthcare need in Indian population during COVID-19 pandemic. Asian J Psychiatr 2020; 51: 102083. http://dx.doi.org/10.1016/j.ajp.2020.102083 PMID: 32283510
- [11] Cai H, Chow IHI, Lei SM, et al. Inter-relationships of depressive and anxiety symptoms with suicidality among adolescents: A network perspective. J Affect Disord 2023; 324: 480-8. http://dx.doi.org/10.1016/j.jad.2022.12.093 PMID: 36584712
- [12] Manjareeka M, Pathak M. COVID 19 Lockdown: Is student a vulnerable group? J Indian Associ Child Adoles Mental Health 2020; 17(01): 72-80.
- [13] Mishra J, Samanta P, Panigrahi A, Dash K, Behera MR, Das R. Mental health status, coping strategies during Covid-19 pandemic among undergraduate students of healthcare profession. Int J Ment Health Addict 2021; 1-13. http://dx.doi.org/10.1007/s11469-021-00611-1 PMID: 34393684
- [14] Peshkovskaya A, Bokhan N, Mandel A, Badyrgy I. Alcohol use and resilience among the indigenous tuvinians of siberia. In: Danto D, Zangeneh M, Eds. Indigenous Knowledge and Mental Health. Cham: Springer 2022.
- [15] aPsychology. Available from:www.psy.unsw.edu.au/dass; bDepression Anxiety Stress Scales (DASS). Available from:https://www.psytoolkit.org/survey-library/depression-anxietystress-dass.html
- [16] Saleem SM. Modified Kuppuswamy socioeconomic scale updated for the year 2020. Indian J Forensic Community Med 2020; 7(1): 1-3
- [17] Iqbal S, Gupta S, Venkatarao E. Stress, anxiety and depression among medical undergraduate students and their sociodemographic correlates. Indian J Med Res 2015; 141(3): 354-7. http://dx.doi.org/10.4103/0971-5916.156571 PMID: 25963497
- [18] Saraswathi I, Saikarthik J, Senthil Kumar K, Madhan Srinivasan K, Ardhanaari M, Gunapriya R. Impact of COVID-19 outbreak on the mental health status of undergraduate medical students in a COVID-19 treating medical college: A prospective longitudinal study. PeerJ 2020; 8: e10164. http://dx.doi.org/10.7717/peerj.10164 PMID: 33088628
- [19] Quek TT, Tam WW, Tran BX, et al. The global prevalence of

- anxiety among medical students: A meta-analysis. Int J Environ Res Public Health 2019; 16(15): 2735. $http://dx.doi.org/10.3390/ijerph16152735\ PMID: 31370266$
- [20] Chinna K, Sundarasen S, Khoshaim HB, et al. Psychological impact of COVID-19 and lock down measures: An online crosssectional multicounty study on Asian university students. PLoS One 2021; 16(8): e0253059.
- http://dx.doi.org/10.1371/journal.pone.0253059 PMID: 34343187 [21] Verma K. The mental health impact of the COVID-19 epidemic on college students in India. Asian J Psychiatr 2020; 53: 102398.
- http://dx.doi.org/10.1016/j.ajp.2020.102398 PMID: 32956994
 [22] Chhetri B, Goyal LM, Mittal M, Battineni G. Estimating the prevalence of stress among Indian students during the COVID-19 pandemic: A cross-sectional study from India. J Taibah Univ Med Sci 2021; 16(2): 260-7.
- [23] Manjareeka M, Yadav S. Predictors of high achievers in Indian medical undergraduates: Association with emotional intelligence and perceived stress. J Educ Health Promot 2020; 9: 202. http://dx.doi.org/10.4103/jehp.jehp_263_20 PMID: 33062735
- [24] Soltan MR, Soliman SS, Dawoud ME. A study of anxiety, depression and stress symptoms among Fayoum medical students during COVID-19 lockdown, Egypt. Egypt J Neurol Psychiat Neurosurg 2021; 57(1): 123. http://dx.doi.org/10.1186/s41983-021-00377-2 PMID: 34522078
- [25] Natalia D, Syakurah RA. Mental health state in medical students during COVID-19 pandemic. J Educ Health Promot 2021; 10: 208. PMID: 34395645
- [26] Lee CM, Juarez M, Rae G, et al. Anxiety, PTSD, and stressors in medical students during the initial peak of the COVID-19 pandemic. PLoS One 2021; 16(7): e0255013. http://dx.doi.org/10.1371/journal.pone.0255013 PMID: 34324555
- [27] Le TP, Hsu T, Raposa EB. Effects of natural mentoring relationships on college students' mental health: The role of emotion regulation. Am J Community Psychol 2021; 68(1-2): 167-76. http://dx.doi.org/10.1002/ajcp.12504 PMID: 33823061
- [28] Wagner U, Galli L, Schott BH, et al. Beautiful friendship: Social sharing of emotions improves subjective feelings and activates the neural reward circuitry. Soc Cogn Affect Neurosci 2015; 10(6): 801-8.

- http://dx.doi.org/10.1093/scan/nsu121 PMID: 25298009
- [29] Peshkovskaya A. Letter to the editor: Other Consequences. COVID-19 and underestimated public health crisis. J Psych Res 2021; 144: 320-2.
- [30] Grover S, Sahoo S, Mehra A, et al. Psychological impact of COVID-19 lockdown: An online survey from India. Indian J Psych 2020; 62(4): 354-62.
- [31] Seetan K, Al-Zubi M, Rubbai Y, Athamneh M, Khamees A, Radaideh T. Impact of COVID-19 on medical students' mental wellbeing in Jordan. PLoS One 2021; 16(6): e0253295. http://dx.doi.org/10.1371/journal.pone.0253295 PMID: 34138964
- [32] Kumar A, Nayar KR. COVID 19 and its mental health consequences. J Ment Health 2020; 1-2 http://dx.doi.org/10.1080/09638237.2020.1757052 PMID: 32339041
- [33] Verma S, Mishra A. Depression, anxiety, and stress and sociodemographic correlates among general Indian public during COVID-19. Int J Soc Psychiatry 2020; 66(8): 756-62. http://dx.doi.org/10.1177/0020764020934508 PMID: 32567466
- [34] Wang G, Zhang Y, Zhao J, Zhang J, Jiang F. Mitigate the effects of home confinement on children during the COVID-19 outbreak. Lancet 2020; 395(10228): 945-7. http://dx.doi.org/10.1016/S0140-6736(20)30547-X PMID: 32145186
- [35] Giuntella O, Hyde K, Saccardo S, Sadoff S. Lifestyle and mental health disruptions during COVID-19. Proc Natl Acad Sci 2021; 118(9): e2016632118. http://dx.doi.org/10.1073/pnas.2016632118 PMID: 33571107
- [36] Dawson DA, Goldstein RB, Saha TD, Grant BF. Changes in alcohol consumption: United States, 2001-2002 to 2012-2013. Drug Alcohol Depend 2018; 185: 293-300. PMID: 25620731
- [37] Hawke JM, Davis ML, Fiorenza C, Pulvers K, Pardini DA, Phipps KA. Substance use coping among incarcerated adults: The moderating effects of self-control and gender. J Subst Abuse Treat 2019; 99: 98-103.
- [38] Machado AV, Volchan E, Figueira I, et al. Association between habitual use of coping strategies and posttraumatic stress symptoms in a non-clinical sample of college students: A Bayesian approach. PLoS One 2020; 15(2) PMID: 32084175