RESEARCH ARTICLE OPEN ACCESS

Musculoskeletal Discomfort and Musculoskeletal Injuries in Firefighters of the City of Cape Town Fire and Rescue Service



ISSN: 1874-9445

Jaron Ras^{1,2,*}, Isabella Pellei¹, Georg Niehaus¹ and Lloyd Leach¹

¹Department of Sport, Recreation and Exercise Science, Faculty of Community and Health Sciences, University of the Western Cape (UWC), Private Bag X17, Bellville, South Africa

²Department of Sport Management, Faculty of Business and Management Sciences, Cape Peninsula University of Technology (CPUT), Mowbray, 7705, South Africa

Abstract:

Objective: The prevalence of work-related musculoskeletal injuries is reported to be noticeably high amongst firefighters, which augments the dangers of the job and the difficulties that firefighters must face daily. Therefore, this study aimed to firstly determine the prevalence and characteristics of work-related musculoskeletal injuries (MSIs) and musculoskeletal discomfort (MSD) and, secondly, to determine the relationship between MSD and MSIs in firefighters.

Methods: Using random systematic sampling, 309 firefighters from the City of Cape Town Fire and Rescue Service were recruited to participate. A researcher-generated questionnaire was used to retrieve data on musculoskeletal injuries and musculoskeletal discomfort. Data was analysed using the T-tests, Cochran-Armitage trend test, Jonckheere-Terpstra test, and Binary logistic regression. A p-value of less than 0.05 was used to indicate statistical significance.

Results: Male (p = 0.036) and older firefighters (p<0.001) with more years of experience (p = 0.002) were most likely to report a musculoskeletal injury. Falls, jumps, slips, and trips were the most common injuries (39.7%), which most often occurred on the fireground (41.1%). Most firefighters (73.3%) reported experiencing discomfort 1-2 times a week of moderate (60.1%) severity that interfered slightly with their ability to work (58.2%). Multivariable analysis showed that the age groups of 40-49 years and 50-65 years and the rank of station commander increased the risk for MSIs by a factor of 2.39, 2.67, and 3.83, respectively. In addition, MSD was associated with an increase in the likelihood of firefighters reporting MSIs (p <0.001).

Conclusion: Older male firefighters with more years in service were most likely to experience MSIs. Regular physical activity and work-related training should be implemented to increase the fitness for duty and to reduce the prevalence of injuries in firefighters.

Keywords: Firefighters, Musculoskeletal health, Injury, Discomfort, Age, Cape town fire.

© 2024 The Author(s). Published by Bentham Open.

This is an open access article distributed under the terms of the Creative Commons Attribution 4.0 International Public License (CC-BY 4.0), a copy of which is available at: https://creativecommons.org/licenses/by/4.0/legalcode. This license permits unrestricted use, distribution, and reproduction in any medium, provided the original author and source are credited.

*Address correspondence to this author at the Department of Sport, Recreation and Exercise Science, Faculty of Community and Health Sciences, University of the Western Cape (UWC), Private Bag X17, Bellville, South Africa; E-mail: 3405618@myuwc.ac.za

Cite as: Ras J, Pellei I, Niehaus G, Leach L. Musculoskeletal Discomfort and Musculoskeletal Injuries in Firefighters of the City of Cape Town Fire and Rescue Service. Open Public Health J, 2024; 17: e18749445290291. http://dx.doi.org/10.2174/0118749445290291240209071720



Received: October 30, 2023 Revised: January 25, 2024 Accepted: January 29, 2024 Published: May 03, 2024



Send Orders for Reprints to reprints@benthamscience.net

1. INTRODUCTION

Firefighting is considered to be one of the most

physically demanding professions globally [1]. Besides extinguishing and controlling fires, firefighters have additional responsibilities, such as providing emergency resuscitation, civil rescue, *etc*. Moreover, they are routinely exposed to hazardous chemicals and fumes while also experiencing tremendous strain in their daily work activities, which may contribute to the high prevalence of musculoskeletal injuries (MSIs) [2, 3]. These extreme conditions highlight the need for pre-habilitative and rehabilitative interventions to reduce the prevalence of injuries among firefighters on duty [4-6].

It has been noted that older firefighters have a high likelihood of sustaining MSIs, which has been linked to ageing and the general attrition to the musculoskeletal system due to the "wear and tear" associated with firefighting [5-7]. In addition, the ranks and duties of firefighters were also found to be linked to MSIs [5, 6, 8]. Moreover, it has been shown that females are particularly susceptible to sustaining MSIs [4], with a large portion of this attributed to ill-fitting equipment [9]. Although extensive personal protective equipment (PPE) is used by firefighters, they remain at high-risk for sustaining MSIs that could be minimised or avoided with the assistance of updated and specialised PPE [9-13]. Firefighters have been reported to have restricted mobility in different regions of the body due to their PPE [4, 10]. Chinese firefighters, similarly, reported increased lower body restrictiveness, leading to an increase in injuries sustained in the ankles, legs, and lower back [10]. Firefighters in the US reported more upper body discomfort and, subsequently, more upper body injuries [10]. Hence, firefighters in different regions and countries sustained different types of injuries in different anatomical locations. Previous studies have consistently reported that the commonly injured body regions are the lower back, shoulder, and ankle [4, 6, 7, 14], likely due to these areas being most susceptible to overuse and repetition [6] and PPE-related restrictions [9, 11]. Similarly to MSIs, musculoskeletal discomfort (MSD) has been noted to be a frequent issue in firefighters, where firefighters often report pain and discomfort in the back and lower limb regions of their body [15-17]. Moreover, firefighters have also reported that these symptoms of discomfort limit their physical output and work-related output [15, 17].

Common predisposing factors that increase the risk of injury and discomfort include static postures, repetitive movements, and over-exertion [1, 2]. The leading types of injuries sustained by firefighters include musculoskeletal sprains and strains sustained during falls, trips, and carrying heavy equipment [4, 6, 7]. When undue strain is placed on tendons and muscles, they are pushed beyond their ability to cope, and musculoskeletal injuries may arise [1]. In less severe cases, these may manifest as moderate to severe discomfort, predisposing firefighters to more severe injuries if these symptoms are not treated [15, 16]. Injuries have been found to be a cause of abrupt movements and overloaded systems [2, 13, 18]. Therefore, the purpose of the study was to, firstly, determine the prevalence and characteristics of work-related musculoskeletal injuries and musculoskeletal discomfort and, secondly, to determine the association between MSD and MSIs in firefighters of the City of Cape Town Fire and Rescue Service and their demographic factors.

2. METHODS

2.1. Study Design and Population

This was a descriptive, quantitative and cross-sectional study design. A total of 309 full-time firefighters, males and females, aged between 20 and 65 years, were recruited using random systematic sampling from the City of Cape Town Fire and Rescue Service (CoCFFRS). For musculoskeletal injuries, one firefighter did not complete the injuries questionnaire and was removed from the analysis (n = 308). The CoCTFRS employs approximately 1000 full-time firefighters, and using the finite population sample size calculation, a minimum sample size of 278 is needed to ensure the precision and statistical power of the results. Firefighters who were on administrative duty and sick leave at the time of the study and those employed part-time or on a seasonal basis were excluded from participation in this study. Written informed consent was obtained from each participant prior to participating in the study. Using a researcher-generated questionnaire, the sociodemographic characteristics of the firefighters were collected, including age, sex, and injury history. In addition, the questionnaire retrieved data on firefighters' lifestyle information, including cigarette smoking status and physical activity levels. The previously validated Nordic Musculoskeletal Disorders questionnaire was evaluated as appropriate ($\alpha > 0.9$) to collect data on the anatomical locations of musculoskeletal injuries and the characteristics and mechanisms of injury [19]. The Cornell Musculoskeletal Discomfort Questionnaire was used to retrieve information on MSD in firefighters. The questionnaire has been validated and found to be a reliable tool for research purposes [20]. The questionnaire was self-administered, under the guidance of a researcher, to ensure accuracy and took approximately 25 minutes to complete.

2.2. Ethical Considerations

Participation in the study was voluntary, and all subjects gave their informed consent before participating in the study. The study protocol was approved by the Humanities and Social Sciences Research Ethics Committee (HSSREC) (Ethics number: HS22/4/34) at the University of the Western Cape. Permission to conduct the study was obtained from the chief fire officer and the district manager of the City of Cape Town Fire and Rescue Service.

2.3. Questionnaire Scoring/Design

The Nordic Musculoskeletal Disorders questionnaire comprised 11 questions, divided into three sections and nine categories. This was answered by indicating a yes or no response to the nine anatomical sites to indicate if a participant did or did not experience injury/trouble to one or more regions during their time as a firefighter. The anatomical locations included the neck, shoulders, elbows, wrist/hand, upper back, lower back, hips/thighs, knees, and ankles/feet. If a participant did not answer yes to having discomfort or pain in a specific region/body

location, there was no need to answer the follow-up questions. If ves was ticked, then a participant had to answer the following questions, specifically, the time of initial onset of the condition, the participant's age at onset, whether hospitalised because of the condition, whether reassigned jobs or duties (even temporarily, because of the condition), whether symptoms (ache, pain, discomfort) were experienced at any time during the last 12 months or at any time during the last month (4 weeks) or at any time on the day, and whether a participant was prevented from doing their normal work (at home or away from home) at any time during the last 12 months. In addition, information was retrieved on the mechanism of injury, type of injury, and type of duty performed that incited the injury. For the Cornell Musculoskeletal Discomfort Questionnaire, the sections were divided into the following body regions: neck, shoulder, upper back, upper arm, lower back, forearm and elbow, wrist and hand, hip, thigh, knee, lower leg and foot and ankle. The questionnaire inquired on the frequency that firefighters experienced aches, pain, and discomfort and how often, categorised into the categories of never, 1-2 times last week, 3-4 times last week, once every day and several times a day. Next, the severity of the discomfort was inquired on, categorized as slightly uncomfortable, moderately uncomfortable, and very uncomfortable. Lastly, the questionnaire inquired on the interference of the discomfort on the ability to work and categorized as not at all, slightly interfered, and substantially interfered. The questionnaire encompassed a section on physical activity based on the International Physical Activity Questionnaire (IPAQ) [21], where total weekly physical activity was converted to weekly metabolic equivalent (MET) minutes using the recommended calculations.

3. DESCRIPTIVE MEASURES

3.1. Height, Weight, and BMI

When measuring stature, firefighters were asked to stand barefoot on the level stadiometer base, with the heels together and the heels, buttocks and upper back touching the stadiometer rod of a portable stadiometer (Seca model 700, Gmbh & Co., Germany). Weight was measured using the Tanita $^{\circ}$ (Tanita $^{\circ}$, Tokyo, Japan) BC-1000 Plus bioelectrical impedance (BIA) analyser. When taking body mass, firefighters were requested to wear minimal clothing and to stand barefoot, upright, with feet apart. Obesity was classified as a body mass index (BMI) of $\geq 30 \text{ kg} \cdot \text{m}^{-2}$.

3.2. Statistical Analysis

All data were captured by double-entry into a Microsoft Office Excel spreadsheet and then cleaned of errors. Following this, the data were exported to the Statistical Package for the Social Sciences (SPSS)

version 28 for descriptive and inferential data analysis. The data were separated into injury prevalence, injury location, injury mechanism, injury type, and injury anatomical location. Descriptive analysis was used to indicate the prevalence of MSIs and MSD, specifically, the mechanism, type, location and duty performed while sustaining the injury, and the location of discomfort and severity of discomfort. The Cochran-Armitage trend test and the Jonckheere-Terpstra test were used to determine the association between MSI and MSD prevalence among firefighters according to demographic characteristics. Ttests were performed to determine if statistical differences existed between MSIs and MSD according to age and years of experience. Univariable and multivariable logistic regressions were used to determine the association between MSIs (0, 1) and MSD (0, 1) according to sex (1, 2), age group (1, 2, 3, 4), rank (1, 2, 3, 4, 5, 6), and years of experience (1, 2, 3, 4). All covariates adjusted for were evidence-based and reported in previous literature to be significantly associated with MSIs and MSD in firefighters. In order to ensure that there was no collinearity present, a VIF of less than 0.5 was used. Secondly, independent variables with a correlation >0.6 were not included in the same model to remove the possibility of autocorrelation. In the multivariable analysis, age and years were separated to reduce collinearity in the covariates. Therefore, two models were used, i.e., in model 2, variables adjusted for included age (continuous), sex (categorical), body mass (continuous), and weekly MET minutes (continuous) and in model 3, variables adjusted for included years of experience (continuous), sex (categorical), body mass index (continuous), and weekly MET minutes (continuous). A p-value of less than 0.05 was used to indicate statistical significance.

4. RESULTS

Table 1 describes the prevalence of injuries sustained by firefighters according to sociodemographic characteristics. The majority of firefighters were male (88.7%) and 10.9% were female (Table 1). Female firefighters were more likely to report an MSI compared to male firefighters (p = 0.036). Based on age, younger firefighters were most likely not to have an injury (73% reported no injuries), and firefighters older than 30 years were more likely to report having sustained an injury, which was highest in the 50-65 years age group (p < 0.001). The more experienced firefighters, especially those with 11 or more years of experience, were more likely to report a musculoskeletal injury and were the highest in the group with over 31 years of experience (p = 0.002). Obese firefighters were more likely to report an MSI. Based on musculoskeletal discomfort, females were more likely to experience MSD. In addition, non-obese firefighters were more likely to experience MSD.

Table 1. Musculoskeletal injury and musculoskeletal discomfort according to sociodemographic characteristics of the firefighters.

Parameters	Not Injured	Injured	P-value	No Discomfort	Discomfort	-	
N (%)	178 (57.9)	130 (42.1)	-	179 (55.6)	130 (40.4)	-	
Sex ¶	-	-	-	-	-	-	
Male	110 (40.0)	165 (60.0)	<0.001**	163 (59.3)	112 (40.7)	0.174	
Female	13 (41.2) 20 (58.8)		<0.001***	16 (47.1)	18 (52.9)	7 0.174	
Age group †	-	-	-	-	-	-	
20-29 years	19 (73.6)	19 (26.4)		45 (62.5)	27 (37.5)		
30-39 years	57 (59.4)	30 (40.6)	<0.001**	57 (59.4)	7		
40-49 years	42 (50.6)	41 (49.4)	<0.001***	44 (53.0)	39 (47.0)	0.324	
50-65 years	27 (46.6)	31 (53.4)	1 [33 (56.9)	25 (43.1)		
Experience †	-	-	-	-	-		
0-10 years	80 (67.2)	39 (32.8)		73 (61.3)	46 (38.7)		
11-20 years	57 (57.6)	42 (42.4)	0.002**	56 (56.6)	43 (43.4)	0.372	
21-30 years	29 (48.3)	31 (51.7)	0.002**	32 (53.3)	28 (46.7)		
≥31	13 (41.9)	18 (58.1)	7 [18 (58.1)	13 (41.9)	7	
Current rank †	-	-	-	-	-	-	
Junior firefighter	45 (70.3)	19 (29.7)		38 (59.4)	26 (40.6)		
Firefighter	96 (59.6)	65 (40.4)	7 [95 (59.0)	66 (41.0)		
Senior firefighter	17 (51.5)	16 (48.5)	<0.001**	18 (54.5)	15 (45.5)	0.581	
Platoon commander	9 (56.3)	7 (43.8)	<0.001***	9 (56.3)	7 (43.8)	0.561	
Station commander	8 (28.6)	20 (71.4)	7 [13 (46.4)	15 (53.6)		
Divisional commander	3 (50.0)	3 (50.0)	1 [5 (83.3)	1 (16.7)	7	
Marital status †	-	-	-	-	-	-	
Single	81 (66.4)	41 (33.6)		80 (65.6)	42 (34.4)		
Married	86 (53.1)	76 (46.9)	0.014*	86 (53.1)	76 (46.9)	0.027	
Divorced	11 (47.8)	12 (52.2)	1 [11 (47.8)	12 (52.2)	7	
Education †	-	-	-	-	-	-	
Matric	129 (57.1)	97 (42.9)	-	127 (56.2)	99 (43.8)	-	
Diploma	27 (61.4)	17 (38.6)	0.625	23 (52.3)	21 (47.7)	0.173	
Certificate	12 (54.5)	10 (45.5)	-	15 (68.2)	7 (31.8)	-	
Degree	11 (64.7)	6 (35.6)	-	14 (82.4)	3 (17.6)	-	

 $\hline \textbf{Note.} \ \P - \text{Cochran-Armitage trend test}; \ - \ Jonckheere-Terpstra \ test; \ p - level \ of \ statistical \ significance; \ N - number; \ \% - percentage. \\ \hline$

Fig. (1) shows the mechanism of injuries and the job duty/site that was the cause of injuries. Falls, jumps, slips, or trips were the most common injuries, accounting for 39.7% of injuries, followed by carrying or using heavy equipment with 11.9% and contact with an object with 7.8% (Fig. 1A). In addition, most injuries were sustained on the fireground, *i.e.*, 41.1%, followed by the fire station, *i.e.*, 21.3%, an active call-out, *i.e.*, 19.3%, and during training, *i.e.*, 18.3% (Fig. 1B). Sprains and strains were the most common type of injuries sustained by firefighters (68.4%) (Fig. 1C). Nearly half (49.4%) of all falls, jumps, slips or trip injuries occurred on the

fireground, and 42.3% of injuries related to carrying or using heaving equipment also occurred on the fireground (supplementary table).

Fig. (2) shows the musculoskeletal discomfort of firefighters. Most (73.3%) firefighters reported experiencing discomfort 1-2 times a week, followed by several times a day with 13.1%. Based on severity, most (60.1%) firefighters reported moderate severity, followed by slight discomfort (37.0%). Based on the discomfort interfering with their ability to work, 58.2% of firefighters reported slight interference.

^{*} Indicates statistical significance < 0.05.

^{**} indicates statistical significance <0.01.

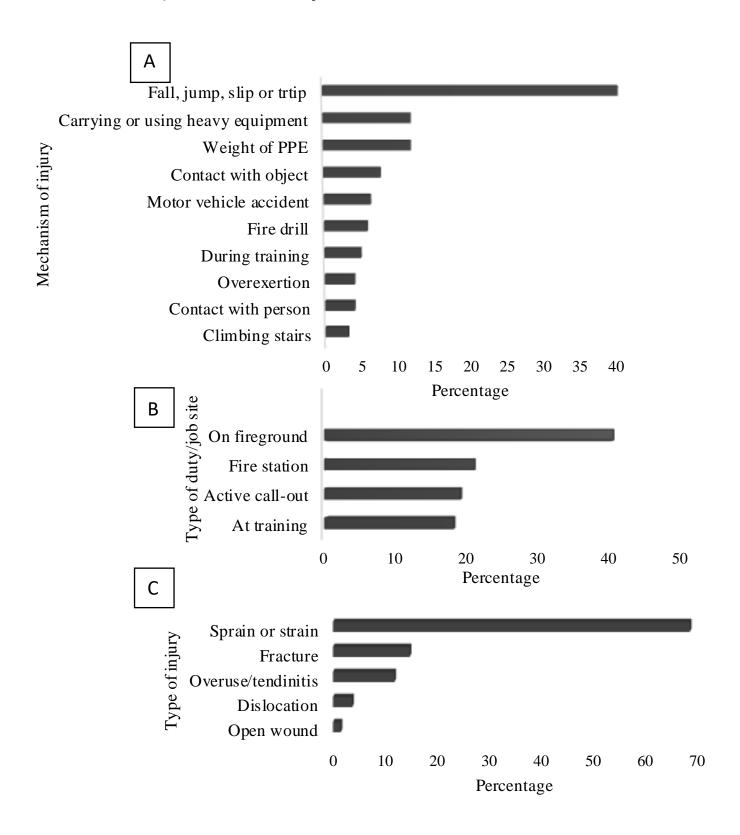


Fig. (1). (A): Mechanism of injuries in firefighters; (B): Type of duties/job site performed in firefighters; (C): Type of injury sustained.

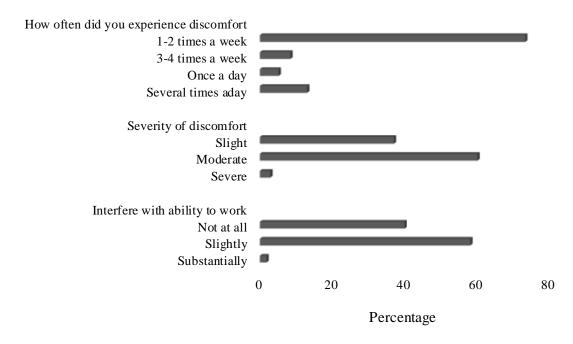


Fig. (2). Musculoskeletal discomfort in firefighters.

Fig. (3) shows the prevalence of musculoskeletal injuries and musculoskeletal discomfort according to the injury locations in firefighters. The ankle and foot regions were the most common injured sites (25.8%), followed by

the knee (20.5%) and lower back region (15.9%). Based on MSD, the firefighters experienced the most discomfort in the lower back (20.0%), followed by the knee (13.2%) and shoulder (11.8%).

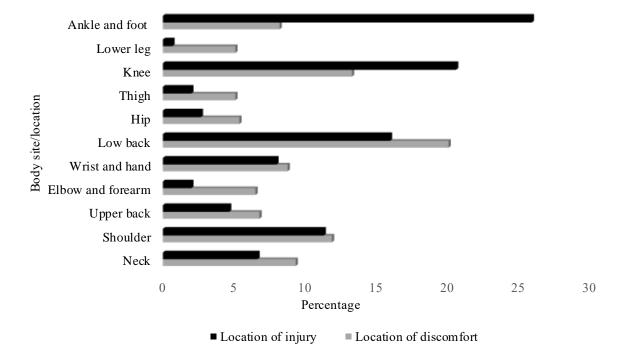


Fig. (3). The location of musculoskeletal injuries and musculoskeletal discomfort in firefighters.

Table 2. Difference between musculoskeletal injury and musculoskeletal discomfort location according to age and years of experience.

-	Injury							-	Discomfort											
-		A	ge		- Years of Experience					-	Age			•	Years of Experience					
-		Injury No Injury		-	- Injury		No Injury		-	Discomfort		No Discomfort		-	- Discomfort		No Discomfort		-	
-	N	x±SD	N	x±SD	р	N	x±SD	N	x±SD	р	N	x±SD	N	x±SD	р	N	x±SD	N	x±SD	р
Neck	10	41.5±12.6	299	39.1±10.4	0.482	10	17.3±11.6	299	10.6±10.6	0.461	33	39.7±9.6	276	39.2±10.6	0.776	33	15.3±9.2	276	14.7±10.8	0.729
Shoulder	17	44.9±9.0	292	38.9±10.4	0.020*	17	19.5±9.2	292	14.5±10.6	0.032*	42	40.1±10.0	267	39.1±10.5	0.565	42	16.4±10.3	267	14.5±10.6	0.284
Upper back	7	47.0±10.3	302	39.0±10.4	0.050	7	22.6±13.1	302	14.5±10.5	0.093	24	36.7±8.7	285	39.4±10.6	0.215	24	11.9±8.6	285	14.9±10.7	0.182
Elbow and forearm	3	39.3±6.0	306	39.2±10.5	0.912	3	12.0±11.8	306	14.8±10.6	0.642	23	40.2±10.1	286	39.1±10.5	0.538	23	15.7±11.4	286	14.6±10.5	0.415
Wrist and hand	12	42.8±7.7	297	39.1±10.5	0.180	12	17.2±7.7	297	14.6±10.7	0.229	31	39.2±8.2	278	39.2±10.7	0.994	31	15.0±8.9	278	14.7±10.8	0.846
Lower back	24	42.2±8.6	285	38.9±10.6	0.119	24	19.0±9.3	285	14.4±10.6	0.019*	71	40.9±9.5	238	38.7±10.7	0.133	71	16.9±10.0	238	14.1±10.7	0.042*
Hip	4	43.8±14.7	305	39.2±10.4	0.442	4	18.3±12.9	305	14.7±10.6	0.561	19	39.6±9.8	290	39.2±10.5	0.873	19	15.6±11.4	290	14.7±10.5	0.702
Thigh	3	33.7±12.0	306	39.3±10.4	0.384	3	9.0±7.2	306	14.8±10.6	0.387	18	39.1±9.9	291	39.2±10.5	0.968	18	15.9±10.7	291	14.7±10.6	0.633
Knee	31	42.2±11.0	278	38.9±10.4	0.082	31	17.3±10.9	278	14.4±10.5	0.138	47	39.8±10.2	262	39.1±10.5	0.380	47	15.6±9.8	262	14.6±10.7	0.501
Lower leg	1	27.0	308	39.3±10.4	-	1	7.0	308	14.8±10.6	1	18	37.3±9.5	291	39.3±10.5	0.420	18	13.3±9.3	291	14.8±10.7	0.550
Ankle and foot	39	42.8±9.3	207	38.7±10.6	0.020*	39	19.7±10.6	270	14.0±10.4	0.002**	29	39.3±9.9	280	39.2±10.5	0.956	29	15.6±10.5	280	14.6±10.6	0.648

Note: p - level of statistical significance.

Table 2 describes the differences between MSIs and MSD locations according to age and years of experience in firefighters. Firefighters who reported MSIs in the shoulder (p = 0.020) and ankle and foot (p = 0.020) regions were significantly older than those who did not report MSIs. In addition, firefighters who had more years of experience were more likely to report MSIs in the shoulder (p = 0.032), lower back (p = 0.019), and ankle and foot (p = 0.002) regions. Based on MSD, firefighters who reported MSD in the lower back (p = 0.042) regions had significantly more years of experience.

Table 3 describes the association between MSIs and sociodemographic characteristics in firefighters. Univariable analysis indicated that females of age groups 30-39 years, 40-49 years, 50-65 years, 21-30 years with experience of 31+ years, married, and station commanders had an increased risk of MSIs by a factor of 2.14 (1.03, 4.42), 2.02 (1.03, 3.95), 2.87 (1.45, 5.71), 3.38 (1.61, 7.11), 2.18 (1.16, 4.14), 2.84 (1.26, 6.38), 1.75 (1.1, 2.84), and 5.92 (2.22, 15.77), respectively. In the multivariable analysis, in model 1, after adjustment for covariates, the 40-49 years and

50-65 years of age groups and rank of station commander increased the risk for MSIs by a factor of 2.39 (1.17, 4.89), 2.67 (1.22, 5.81), and 4.36 (1.16, 12.70), respectively. Univariable analysis indicated that age increased the risk of firefighters reporting MSIs in the shoulder and ankle and foot by a factor of 1.06 (1.01, 1.11) and 1.04 (1.00, 1.07), respectively. After adjustment for BMI, weekly physical activity was not associated with MSIs in the shoulder and ankle. Univariable analysis indicated that years of experience increased the risk of MSIs in the ankle and foot and lower back by a factor of 1.05 (1.02, 1.08) and 1.04 (1.00, 1.08), respectively. In the multivariable analysis, in model 2, years of experience increased the risk of MSIs in the ankle and foot by a factor of 1.05 (1.01, 1.09). Univariable analysis indicated that married firefighters had an increased risk of MSD by a factor of 1.66 (1.02, 2.70). After multivariable analysis, it was found that married firefighters had an increased risk of 1.89 (1.04, 3.41) for MSIs. In addition, years of experience increased the risk of MSD in the lower back by a factor of 1.03 (1.01, 1.05) but was not associated after adjustment for covariates.

^{*} Indicates statistical significance < 0.05.

^{**} indicates statistical significance < 0.01.

Table 3. Association between musculoskeletal injuries and sociodemographic characteristics of firefighters.

<u> </u>	Univariate mo	odels ^a	Multivariate models ^b		-	-	
-	Model 1		Model 2 °		Model 3 ^d	-	
	OR (95% CI)	р	OR (95% CI)	р	OR (95% CI)	р	
Model: Musculoskeletal injury	-	-	-	-	-	-	
Sex (female)	2.14 (1.03, 4.42)	0.039*	2.08 (0.99, 4.40)	0.055	-	-	
Model: Musculoskeletal injuries §	-	-	-	-	-	-	
20-29 years (reference)	-	-	-	-	-	-	
30-39 years	2.02 (1.03, 3.95)	0.041*	1.83 (0.94, 3.69)	0.074	1.46 (0.69, 3.08)	0.322	
40-49 years	2.87 (1.45, 5.71)	0.003**	2.39 (1.17, 4.89) 0.017		1.59 (0.59, 4.27)	0.356	
50-65 years	3.38 (1.61, 7.11)	0.001**	2.67 (1.22, 5.81)	0.014*	1.58 (1.02, 6.69)	0.533	
Model: Musculoskeletal injuries 1	-	-	-	-	-	-	
0-10 years of experience (reference)	-	-	-	-	-	-	
11-20 years of experience	1.51 (0.87, 2.63)	0.143	-	-	1.09 (0.68, 2.29)	0.828	
21-30 years of experience	2.18 (1.16, 4.14)	0.015*	-	-	1.47 (0.53, 4.09)	0.458	
31+ years of experience	2.84 (1.26, 6.38)	0.001**	-	-	1.98 (0.46, 8.46)	0.356	
Model: Musculoskeletal injuries	-	-	-	-	-	-	
Single (reference)	-	-	-	-	-	-	
Married	1.75 (1.1, 2.84)	0.025*	1.46 (0.79, 2.723)	0.229	1.29 (0.83, 2.03)	0.253	
Divorced	2.16 (0.88, 5.30)	0.095	-	-	-	-	
Model: Musculoskeletal injuries	-	-	-	-	-	-	
Junior firefighter	-	-	_	-	-	-	
Firefighter	1.60 (0.86, 2.99)	0.137	_	-	-	-	
Senior firefighter	2.23 (0.94, 5.31)	0.070	_	_	-	-	
Platoon commander	1.84 (0.59, 5.67)	0.287	_	-	-	-	
Station commander	5.92 (2.22, 15.77)	<0.001**	4.36 (1.31, 14.57)	0.017*	3.55 (0.95, 13.27)	0.060	
Divisional commander	2.37 (0.44, 12.81)	0.317	-	-	-	-	
Model: Musculoskeletal injuries	-	-	_	_	-	-	
Obesity	1.80 (1.09, 2.98)	0.022*	1.49 (0.65, 3.43)		1.47 (0.64, 3.39)	0.368	
Model: Shoulder injury	-	-	-	-	-	-	
Age §	1.06 (1.01, 1.11)	0.023*	1.04 (0.99, 1.09)	0.127	-	-	
Years of experience 1	1.04 (0.99, 1.09)	0.060	-	-	1.03 (0.98, 1.09)	0.185	
Model: Ankle and foot injury	1.04 (0.55, 1.05)	-	<u>-</u>	-	1.03 (0.30, 1.03)	-	
Age §	1.04 (1.00, 1.07)	0.038*		0.126	_	-	
Years of experience 1	1.05 (1.02, 1.08)	0.002**			1.05 (1.01, 1.09)	0.006**	
Model: Lower back 1	1.03 (1.02, 1.00)		-	-	1.05 (1.01, 1.09)	0.000	
Years of experience	1.04 (1.00, 1.08)	- 0.044*	-	-	1.03 (0.99, 1.08)	0.100	
Model: Musculoskeletal discomfort	1.04 (1.00, 1.08)	0.044*	-	-	1.03 (0.99, 1.08)	0.109	
	1 60 (0 50 0 00)	- 0.100	-	-	-	-	
Sex (female)	1.63 (0.79, 3.32)	0.182	-	-	-	-	
Model: Musculoskeletal discomfort Single (reference)	-	-	<u>-</u>	-	-	-	
<u> </u>						-	
Married Divorced	1.66 (1.02, 2.70) 2.05 (0.84, 5.05)	0.040* 0.117	` ' '	0.033*	-	-	
1 111	4.00 (0.64, 5.05)	0.11/	-	-	-	-	
Model: Musculoskeletal discomfort	1 46 (0.00 2.42)	0.140	-	-	-	-	
Obese	1.46 (0.88, 2.42)	0.140	-	-	-	-	
Model: Lower back 1	1.00 (1.04.4.05)	0.040*	-	-	1 70 (0 00 0 54)	0.140	
Years of experience	1.03 (1.01, 1.05)	0.046*	multivariable model adjusted for covariates; c - adjusted f	-	1.70 (0.83, 3.51)	0.149	

Note. a – univariable models using binary logistic regression; b – multivariable model adjusted for covariates; c – adjusted for age, sex, body mass index and weekly METs; d – adjusted for years of experience, sex, body mass index and weekly physical activity; \S – age removed from the model \P – years of experience removed from the model. OR – odds ratio; CI – confidence intervals; p – level of statistical significance.

^{*} indicates statistical significance <0.05.

^{**} indicates statistical significance <0.01.

< 0.001

	Univariate mod	dels ^a	Multivariate models	b	-	-	
-	Model 1		Model 2 °		Model 3 d	-	
-	OR (95% CI)	р	OR (95% CI)	р	OR (95% CI)	р	
Model: Musculoskeletal discomfort	-	-	-	-	-	-	
Musculoskeletal injuries	3.45 (2.15, 5.55)	<0.001*	3.46 (2.11, 5.56)	<0.001**	3.55 (2.17, 5.81)	<0.001**	
Model: Shoulder discomfort	-	-	-	-	-	-	
Shoulder injury	8.79 (3.18, 24.37)	<0.001**	12.21 (3.89, 38.34)	<0.001**	12.24 (3.90, 38.37)	<0.001**	
Model: Forearm and elbow discomfort	-	-	-	-	-	-	
Forearm and elbow injury	6.43 (0.56, 73.74)	0.135	5.68 (0.49, 66.17)	0.165	5.95 (0.51, 69/55)	0.155	
Model: Wrist and hand discomfort	-	-	-	-	-	-	
Wrist and hand injury	37.36 (9.43, 148.06)	< 0.001	51.20 (10.82, 242.23)	< 0.001	50.85 (10.75, 240.33)	< 0.001	
Model: lower back discomfort	-	-	-	-	-	-	
Lower back injury	13.08 (4.95, 34.53)	< 0.001	12.62 (4.72, 33.72)	< 0.001	12.22 (4.57, 32.67)	< 0.001	
Model: Knee discomfort	-	-	-	-	-	-	
Knee injury	14.08 (6.19, 32.02)	< 0.001	15.90 (6.63, 38.13)	<0.001	15.37 (6.46, 37.02)	< 0.001	
Model: Ankle and foot discomfort	-	-	-	-	-	-	

Table 4. Association between musculoskeletal health and musculoskeletal injuries in firefighters.

Note. a – univariable models using binary logistic regression; b – multivariable model adjusted for covariates; c – adjusted for age, sex, body mass index and weekly METs; d – adjusted for years of experience, sex, body mass index and weekly physical activity. OR – odds ratio, CI – confidence intervals; p – level of statistical significance.

4.78 (1.94, 11.77)

< 0.001

4.54 (1.93, 10.69)

Ankle and foot injury

Table 4 presents the association between MSD and MSIs in firefighters. The results indicated that musculoskeletal discomfort was associated with an increase in the likelihood of firefighters reporting MSIs (p <0.001). Firefighters who experienced shoulder, wrist and hand, lower back, knee, and ankle and foot discomfort were more likely to report shoulder, wrist and hand, lower back, knee, and ankle and foot injuries. After adjustment, firefighters remained more likelv to musculoskeletal injuries if they experienced MSD (p <0.001). In addition, in Model 2 and Model 3, firefighters who reported shoulder, wrist and hand, lower back, knee, and ankle and foot discomfort were more likely to report MSIs (all p < 0.001).

5. DISCUSSION

This was the first study conducted on firefighters from the City of Cape Fire and Rescue Services, which has been a historically understudied population. The results of the current study indicated that a high prevalence of firefighters had sustained MSIs and reported MSD. We found that MSIs were significantly associated with sex, age and years of experience, rank and marital status. In addition, the present results reported that over 40% of firefighters experienced MSD while on active duty, most commonly in the lower back regions, which was related to aging and an increase in years of experience. These results are consistent with previous studies, which have indicated that as firefighters aged and remained longer in the profession, the attrition of the musculoskeletal system was associated with the increased prevalence of MSIs [4-6] and MSD [1, 15, 22] in firefighters. Furthermore, MSD was found to be significantly associated with MSIs in firefighters.

The most frequent mechanisms for injury were falls, jumps, slips or trips (39.7%), which occurred most frequently while firefighters were on the fireground (41%). The most common type of injury among firefighters was sprains and strains (68.4%). Similarly, Vaulerin et al. [14] and Nazari et al. [4] reported sprains among firefighters to be the most prevalent type of musculoskeletal injury. Hong et al. [5] reported falls, slips, and jumps to be the leading causes of injury (22.5%). A potential contributor to this commonly occurring injury mechanism may be due to the biomechanical differences and differences in physical fitness [4]. Foot and ankle injuries (25.8%) were the most prevalent injuries, closely followed by knee (20.5%) and lower back injuries (15.9%), which were more commonly sprains and strains (68.4%). Vaulerin et al. [14] reported ankle injuries to be the most common location of injury amongst French firefighters (77%). Contrary to these findings, Nazari et al. [4] reported that shoulder and knee injuries were more prevalent among male firefighters (5% and 8%, respectively), whereas female firefighters experienced more head, neck, arm, back, and thigh injuries (3%, 5%, 10.7%, 11%, and 6%, respectively). The current results indicated that firefighters who experienced back injuries and back discomfort were significantly older than those who did not report any injuries or discomfort. This is consistent with the findings of a study by Damrongsak et al. [16], who reported that age had a positive association with lower back pain and injuries in firefighters. Moreover, the present findings indicated that firefighters with more years of experience, especially those with 20 or more years of experience, were more likely to experience MSIs. The present study demonstrated that every year increase in ankle and foot injuries

< 0.001

4.70 (1.89, 11.71)

^{*} indicates statistical significance < 0.05.

^{**} indicates statistical significance <0.01.

increased the risk of injuries by 4%. In addition, after adjustment for BMI and weekly physical activity, the association between age and lower back injuries and shoulder injuries did not remain significant. Similarly, findings from a study by Hong et al. [5] reported that the most commonly reported injuries were strains and sprains (74%) and lower back injuries (54%) and that firefighters with more than 17 years of experience were more likely to report injuries. This can possibly be due to the fact that firefighters with more experience are exposed to the strenuous working conditions of firefighting for a longer period than firefighters with less experience. This was also reported in a study by Hong et al. [5], who stated that firefighters with more than 17 years of working in the fire service were three times more likely to report an injury than those with less than 17 years of experience. Similarly, Frost et al. [6] also reported that firefighters with more years of experience reported more serious injuries than those who had fewer years of experience. Phelps et al. [23] also reported that firefighters who reported work-related injuries had more years in the service (16.5 years of experience) than those who did not report work-related injuries (14.6 years of experience). Firefighters are routinely required to carry heavy equipment while ambulating in difficult environments, contorting the body in unnatural directions, which may predispose the lower back and ankle regions to injury [18, 24]. In addition, ill-fitting footwear may add an additional burden to firefighters as boots are generic and not designed to cater toward distinct ankle and foot biomechanics in each firefighter [25, 26], which has been reported to be particularly problematic in female firefighters [27, 28]. Studies have indicated that weekly physical activity is necessary to maintain the MSH of firefighters [29-31]. In addition, higher body fat percentages place more strain on the musculoskeletal system, predisposing firefighters to injury [2, 29, 30], explaining why the associations found in the present study were reduced after adjustment for physical activity and BMI.

In the current study, females were more likely to report MSIs, particularly those in the age categories of 40-49 and 50-65 years, who were senior firefighters, station commanders, and divisional commanders. In addition, the 40-49 years and 50-65 years age groups and station commander increased the risk for MSIs by a factor of 2.39, 2.67 and 3.83, respectively. Similarly, Hong et al. [5] reported that firefighters with injuries (46.0 years) were significantly older than those without injuries (42.7 years) and that older firefighters were ten times more likely to suffer from work-related injuries than privatesector workers. The notion that the physically demanding nature of firefighting exposes firefighters to cumulative trauma and raises their sensitivity to impairment is consistent with the higher occurrence of work-related injuries in senior firefighters [32]. Campbell [33] reported that firefighters with older careers of 30 to 39 and 40 to 49 years accounted for 60% of the injuries reported, while the ages 20 to 29 years only accounted for 18% of all

injuries. Similarly, Phelps $et\ al.\ [23]$ also reported that increasing age was associated with a greater likelihood of work-related injuries. In contrast, Campbell [33] reported that in volunteer firefighters, the age group 20-29 years reported 35% of the total injuries, whereas older firefighters aged 30 to 39 years accounted for 22% of injuries, and the age group 40 to 49 years accounted for 17% of the total injuries. This may likely be due to volunteer firefighters being generally younger and inexperienced. This finding is in line with the findings of a study by Negm $et\ al.\ [7]$, where the most reported injury types in firefighters older than 42 years were muscle, ligament, and joint injuries.

The results indicated that 40.4% of firefighters experienced MSD, which was moderate in severity and slightly interfered with their work, with most firefighters only experiencing discomfort one-to-two days a week. Nazari et al. [15] reported that 17% reported one painful site, 19% reported two painful sites, and 21% reported three or more painful sites, accounting for 57% of firefighters reporting experiencing musculoskeletal pain. In addition, the study noted that the spine was the most frequently reported painful site (41%). MacDermid et al. [22] reported that 46.4% of firefighters reported minor musculoskeletal health, and 13.1% reported moderate musculoskeletal health. In a study, only a few reported major musculoskeletal health problems (2.1%), which is consistent with the present study, where 2.9% reported severe MSD. The current results indicated that most (20.0%) firefighters experienced MSD in the lower back, followed by the knee (13.2%) and shoulder (11.8%). Similarly, Azmi et al. [34] reported that MSD in the lower back was the most prevalent region among firefighters. This was supported by Saremi et al. [35], who noted that the most common discomfort was in the upper and lower regions of the back, with 20% and 16.8%, respectively. Female firefighters were more likely to report MSD, especially those who were married. Moreover, married firefighters had an increased risk of 1.88 for MSIs. A study by Chenot et al. [36] reported that females were more likely to experience lower back pain than males. The additional strain of firefighting may also further predispose female firefighters to experience lower back pain compared to male firefighters. It was found that married firefighters were more likely to report MSD. This may be due to married firefighters opting against receiving medical treatment due to the extra financial expenses that may be incurred [37, 38]. The results of the study indicated that firefighters who experienced MSIs were significantly more likely to report MSIs. This finding is supported by previous studies, where it has been reported that MSD was significantly associated with MSIs in the future [39-41]. It is plausible that firefighters remain on active duty while experiencing MSD, eventually leading to MSIs [5, 42, 43]. To assist in reducing the incidence of MSIs in firefighters, invention strategies, such as regular physical activity should be encouraged, which has been shown to reduce the incidence of injuries [44-46]. Moreover, access to health professionals when

experiencing MSD and receiving adequate treatment may reduce the likelihood of sustaining severe long-term injuries.

5.1. Strengths and Limitations

This study provides data on the prevalence and characteristics of musculoskeletal injuries and discomfort in firefighters from the City of Cape Town Fire and Rescue Service according to their age, sex, years of experience, rank, marital status, and education levels, which has been underreported in the literature in South Africa. Moreover, this is the first study published on the prevalence of injuries and the mechanisms of injuries in this understudied population, particularly in a South African context. Only a small number of the sample was female, which under-represented this sex within the firefighting community. In addition, due to this study being observational, it precludes the assumption of causality.

5.2. Recommendations for Future Research

Longitudinal studies are warranted in this population to determine causal factors that contribute to the high incidence of MSIs and MSD in firefighters. In terms of equal representation in the sampling, equal representation based on age and sex should be included, as female firefighters were underrepresented in the present study. Future studies should also use a larger sample size to increase the generalisability of the results. Moreover, future studies should conduct intervention studies, particularly related to rehabilitation and strength and conditioning, to establish exercise programmes to reduce the incidence of MSIs and MSD in firefighters.

CONCLUSION

Musculoskeletal injuries to the lower back, ankles and feet were the most prevalent anatomical locations for injury among firefighters, with falls, jumps, slips, and trips being the leading mechanisms of injury. Firefighters with more years of experience were more likely to have a higher prevalence of injuries, particularly in the shoulder, lower back, and ankle and foot regions. Moreover, firefighters experiencing more MSD were more likely to report MSIs. The high prevalence of ankle and lower back injuries may be attributed to the heavy equipment, poor fitting PPE, and extreme fatigue experienced during emergency callouts. The occurrence of ankle injuries may be due to the generic protective footwear distributed to the firefighters, leading to instability and poor support. This study highlights the high prevalence of work-related MSIs and MSD in firefighters of the City of Cape Town and the sociodemographic factors associated with these injuries, highlighting the need for educational interventions and preventative training strategies to decrease the injury and discomfort occurrence in firefighters.

AUTHORS' CONTRIBUTIONS

J.R., I.P., G.N., and L.L. contributed to the study's design. J.R., I.P., and G.N. participated in data collection. J.R., I.P., and G.N. contributed to the analysis and writing

of the final manuscript. J.R. and L.L. contributed to the editing and finalization of all sections of the paper.

LIST OF ABBREVIATIONS

MSIs = Musculoskeletal Injuries MSD = Musculoskeletal Discomfort

CoCFFRS = City of Cape Town Fire and Rescue Service

IPAQ = International Physical Activity

Questionnaire

SPSS = Statistical Package for the Social Sciences

ETHICS APPROVAL AND CONSENT TO PARTICIPATE

The study protocol was approved by the Humanities and Social Sciences Research Ethics Committee (HSSREC) (Ethics number: HS22/4/34) at the University of the Western Cape. Permission to conduct the study was obtained from the chief fire officer and the district manager of the City of Cape Town Fire and Rescue Service.

HUMAN AND ANIMAL RIGHTS

No animals were used in this research. All procedures performed in studies involving human participants were in accordance with the ethical standards of institutional and/or research committee and with the 1975 Declaration of Helsinki, as revised in 2013.

CONSENT FOR PUBLICATION

Participation in the study was voluntary, and all subjects gave their informed consent before participating in the study.

STANDARDS OF REPORTING

STROBE guidelines were followed.

AVAILABILITY OF DATA AND MATERIALS

The data supporting the findings of the article is not available due to a data privacy agreement with the City of Cape Town Fire and Rescue Service. However, on request, we will send the files for use by researchers, upon formal request and after they sign an agreement with the researchers and City of Cape Town Fire and Rescue Service indicating they will follow the strict data protection rules set by the Fire and Rescue Services.

FUNDING

This research was funded by the National Research Foundation (NRF) (grant number 141282) and The Ryoichi Sasakawa Young Leaders Fellowship Fund (SLYFF). Neither funding bodies were involved in the study design, data collection or interpretation of the data. There is no conflict of interest between the funding agencies and the authors.

CONFLICT OF INTEREST

The authors declared no potential conflicts of interest with respect to the research, authorship, and/or

publication of this article.

ACKNOWLEDGEMENTS

The authors would like to thank all the firefighters who consented to voluntarily participate in the study.

REFERENCES

- Kodom-Wiredu JK. The relationship between firefighters' work demand and work-related musculoskeletal disorders: The moderating role of task characteristics. Saf Health Work 2019; 10(1): 61-6.
 - http://dx.doi.org/10.1016/j.shaw.2018.05.004 PMID: 30949382
- [2] Ras J, Smith DL, Kengne AP, Soteriades EE, Leach L. Cardiovascular disease risk factors, musculoskeletal health, physical fitness, and occupational performance in firefighters: A narrative review. J Environ Public Health 2022; 2022: 1-20. http://dx.doi.org/10.1155/2022/7346408 PMID: 36193397
- [3] Orr R, Simas V, Canetti E, Schram B. A profile of injuries sustained by firefighters: A critical review. Int J Environ Res Public Health 2019; 16(20): 3931. http://dx.doi.org/10.3390/ijerph16203931 PMID: 31623104
- [4] Nazari G, MacDermid JC, Sinden K, D'Amico R. Prevalence of musculoskeletal symptoms among Canadian firefighters. Work 2020; 67(1): 185-91. http://dx.doi.org/10.3233/WOR-203264 PMID: 32986640
- [5] Hong O, Phelps S, Feld J, Vogel S, Vogel S. Occupational injuries, duty status, and factors associated with injuries among firefighters. Workplace Health Saf 2012; 60(12): 517-23. http://dx.doi.org/10.1177/216507991206001203 PMID: 23163314
- [6] Frost DM, Beach TAC, Crosby I, McGill SM. Firefighter injuries are not just a fireground problem. Work 2015; 52(4): 835-42. http://dx.doi.org/10.3233/WOR-152111 PMID: 26409354
- [7] Negm A, MacDermid J, Sinden K, D'Amico R, Lomotan M, MacIntyre NJ. Prevalence and distribution of musculoskeletal disorders in firefighters are influenced by age and length of service. J Mil Veteran Fam Health 2017; 3(2): 33-41. http://dx.doi.org/10.3138/jmvfh.2017-0002
- [8] Yoon JH, Kim YK, Kim KS, Ahn YS. Characteristics of Workplace Injuries among Nineteen Thousand Korean Firefighters. J Korean Med Sci 2016; 31(10): 1546-52. http://dx.doi.org/10.3346/jkms.2016.31.10.1546 PMID: 27550481
- [9] McQuerry M, Kwon C, Johnson H. A critical review of female firefighter protective clothing and equipment workplace challenges. Res J Text Appar 2019; 23(2): 94-110. http://dx.doi.org/10.1108/RJTA-01-2019-0002
- [10] Wang S, Park J, Wang Y. Cross-cultural comparison of firefighters' perception of mobility and occupational injury risks associated with personal protective equipment. Int J Occup Saf Ergon 2019; 0: 1-24.
 - http://dx.doi.org/10.1080/10803548.2019.1607027 PMID 30975043
- [11] Taylor NAS, Lewis MC, Notley SR, Peoples GE. A fractionation of the physiological burden of the personal protective equipment worn by firefighters. Eur J Appl Physiol 2012; 112(8): 2913-21. http://dx.doi.org/10.1007/s00421-011-2267-7 PMID: 22143844
- [12] Feairheller DL. Blood pressure and heart rate responses in volunteer firefighters while wearing personal protective equipment. Blood Press Monit 2015; 20(4): 194-8. http://dx.doi.org/10.1097/MBP.000000000000120 PMID: 25856421
- [13] Park K, Rosengren KS, Horn GP, Smith DL, Hsiao-Wecksler ET. Assessing gait changes in firefighters due to fatigue and protective clothing. Saf Sci 2011; 49(5): 719-26. http://dx.doi.org/10.1016/j.ssci.2011.01.012
- [14] Vaulerin J, d'Arripe-Longueville F, Emile M, Colson SS. Physical exercise and burnout facets predict injuries in a population-based sample of French career firefighters. Appl Ergon 2016; 54: 131-5. http://dx.doi.org/10.1016/j.apergo.2015.12.007 PMID: 26851472

- [15] Nazari G, Osifeso TA, MacDermid JC. Distribution of number, location of pain and comorbidities, and determinants of work limitations among firefighters. Rehabil Res Pract 2020; 2020: 1-9. http://dx.doi.org/10.1155/2020/1942513 PMID: 33224531
- [16] Damrongsak M, Prapanjaroensin A, Brown KC. Predictors of back pain in firefighters. Workplace Health Saf 2018; 66(2): 61-9. http://dx.doi.org/10.1177/2165079917709020 PMID: 28750579
- [17] Fiodorenko-Dumas Ż, Kurkowska A, Paprocka-Borowicz M. Spine pain in the firefighter profession. Med Pr 2018; 69(4): 365-73. http://dx.doi.org/10.13075/mp.5893.00679 PMID: 30157620
- [18] Park K, Sy JF, Horn GP, et al. Assessing gait changes in firefighters after firefighting activities and while carrying asymmetric loads. Appl Ergon 2018; 70: 44-50. http://dx.doi.org/10.1016/j.apergo.2018.01.016 PMID: 29866324
- [19] Chairani A. Validity and reliability test of the nordic musculoskeletal questionnaire with formal and informal sector workers. The 7th International Conference on Public Health. 100-6. Solo, Indonesia, November 18-19, 2020 http://dx.doi.org/10.26911/the7thicph-FP.05.06
- [20] Hedge A, Morimoto S, Mccrobie D. Effects of keyboard tray geometry on upper body posture and comfort. Ergonomics 1999; 42(10): 1333-49. http://dx.doi.org/10.1080/001401399184983 PMID: 10582503
- [21] Bohlmann IM, Mackinnon S, Kruger H, Leach L, van Heerden J, Cook I. Is the International Physical Activity Questionnaire (IPAQ) valid and reliable in the South African population? Med Sci Sports Exerc 2001; 33: S119. http://dx.doi.org/10.1097/00005768-200105001-00672
- [22] MacDermid JC, Tang K, Sinden KE, D'Amico R. Work functioning among firefighters: A comparison between self-reported limitations and functional task performance. J Occup Rehabil 2019; 29(1): 194-204. http://dx.doi.org/10.1007/s10926-018-9778-6 PMID: 29802581
- [23] Phelps SM, Drew-Nord DC, Neitzel RL, Wallhagen MI, Bates MN, Hong OS. Characteristics and predictors of occupational injury among career firefighters. Workplace Health Saf 2018; 66(6): 291-301. http://dx.doi.org/10.1177/2165079917740595 PMID: 29251258
- [24] Phillips DB, Stickland MK, Petersen SR. Physiological and performance consequences of heavy thoracic load carriage in females. Appl Physiol Nutr Metab 2016; 41(7): 741-8. http://dx.doi.org/10.1139/apnm-2016-0002 PMID: 27337671
- [25] Garner JC, Wade C, Garten R, Chander H, Acevedo E. The influence of firefighter boot type on balance. Int J Ind Ergon 2013; 43(1): 77-81. http://dx.doi.org/10.1016/j.ergon.2012.11.002
- [26] Park H, Trejo H, Miles M, Bauer A, Kim S, Stull J. Impact of firefighter gear on lower body range of motion. Int J Cloth Sci Technol 2015; 27(2): 315-34. http://dx.doi.org/10.1108/IJCST-01-2014-0011
- [27] Sinden K, MacDermid J, Buckman S, Davis B, Matthews T, Viola C. A qualitative study on the experiences of female firefighters. Work 2013; 45(1): 97-105. http://dx.doi.org/10.3233/WOR-121549 PMID: 23241712
- [28] Hollerbach BS, Kaipust CM, Poston WSC, Haddock CK, Heinrich KM, Jahnke SA. Injury correlates among a national sample of women in the US fire service. J Occup Environ Med 2020; 62(8): 634-40. http://dx.doi.org/10.1097/JOM.000000000001918
 PMID:
- 32472845
 [29] Poplin GS, Roe DJ, Peate W, Harris RB, Burgess JL. The association of aerobic fitness with injuries in the fire service. Am J Epidemiol 2013; 179(2): 149-55. http://dx.doi.org/10.1093/aie/kwt213
- [30] Poplin GS, Roe DJ, Burgess JL, Peate WF, Harris RB. Fire fit: assessing comprehensive fitness and injury risk in the fire service. Int Arch Occup Environ Health 2016; 89(2): 251-9. http://dx.doi.org/10.1007/s00420-015-1068-4 PMID: 26126735
- [31] Ras J, Leach L. Relationship between physical activity, coronary artery disease risk factors and musculoskeletal injuries in the city

- of cape town fire and rescue service. Inquiry 2022; 59 http://dx.doi.org/10.1177/00469580221084485 PMID: 35341350
- [32] Seabury SA, McLaren CF. The frequency, severity, and economic consequences of musculoskeletal injuries to firefighters in California. Rand Health Q 2012; 2(3): 4. PMID: 28083263
- [33] Campbell R. Firefighter injuries on the fireground. Quincy, MA: National Fire Protection Association, NFPA's Fire Analysis and Research Division 2021.
- [34] Azmi NLAM, Masuri MG. Work-related musculoskeletal disorder (WMSDs) and functional status of firefighters in Klang Valley. Healthscope: The Official Research Book of Faculty of Health Sciences, UiTM. 2019; 2.
- [35] Saremi M, Fallah R, Laal F, Noorizade N, Rahimi E. Assessment of mental workload, work ability and musculoskeletal disorders of firefighters. J Community Health Res 2019; 8: 139-47.
- [36] Chenot JF, Becker A, Leonhardt C, et al. Sex differences in presentation, course, and management of low back pain in primary care. Clin J Pain 2008; 24(7): 578-84. http://dx.doi.org/10.1097/AJP.0b013e31816ed948 PMID: 18716496
- [37] Frost DM, Beach TAC, Crosby I, McGill SM. The cost and distribution of firefighter injuries in a large Canadian Fire Department. Work 2016; 55(3): 497-504. http://dx.doi.org/10.3233/WOR-162420 PMID: 27768003
- [38] Oosthuizen RM, Koortzen P. An empirical investigation of job and family stressors amongst firefighters in the South African context. SA J Ind Psychol 2007; 33(1): 49-58. http://dx.doi.org/10.4102/sajip.v33i1.252
- [39] Du Y, Baccaglini L, Johnson A, Puvvula J, Rautiainen RH. Factors associated with musculoskeletal discomfort in farmers and ranchers in the U.S. Central States. J Agromed 2022; 27(2):

- 232-44.
- http://dx.doi.org/10.1080/1059924X.2021.1893880 PMID: 33645460
- [40] Howarth A, Hallbeck S, Mahabir R, Lemaine V, Evans G, Noland S. Work-related musculoskeletal discomfort and injury in microsurgeons. J Reconstr Microsurg 2019; 35(5): 322-8. http://dx.doi.org/10.1055/s-0038-1675177
- [41] Jain R, Meena ML, Dangayach GS, Bhardwaj AK. Association of risk factors with musculoskeletal disorders in manual-working farmers. Arch Environ Occup Health 2018; 73(1): 19-28. http://dx.doi.org/10.1080/19338244.2017.1289890 PMID: 28151057
- [42] Britton C, Lynch CF, Ramirez M, Torner J, Buresh C, Peek-Asa C. Epidemiology of injuries to wildland firefighters. Am J Emerg Med 2013; 31(2): 339-45. http://dx.doi.org/10.1016/j.ajem.2012.08.032 PMID: 23158597
- [43] Poplin GS, Harris RB, Pollack KM, Peate WF, Burgess JL. Beyond the fireground: Injuries in the fire service. Inj Prev 2012; 18(4): 228-33.
 - http://dx.doi.org/10.1136/injuryprev-2011-040149 PMID 22117024
- [44] Cady LD, Bischoff DP, O'Connell ER, Thomas PC, Allan JH. Strength and fitness and subsequent back injuries in firefighters. J Occup Med 1979; 21(4): 269-72. PMID: 438917
- [45] Smith DL. Firefighter fitness. Curr Sports Med Rep 2011; 10(3): 167-72.
 - http://dx.doi.org/10.1249/JSR.0b013e31821a9fec PMID: 21623308
- [46] Nowak A, Molik B, Wójcik A, et al. Physical activity and injuries relating to physical fitness of professional firefighters. Adv Rehab 2018; 32(2): 13-22.
 - http://dx.doi.org/10.5114/areh.2018.77933